

# FOREWORD

In recent past we have witnessed the largest disruption in education due to COVID-19 pandemic· Closures of Vidyalayas have hampered the natural set up of students' learning· However, the crisis has encouraged us to find out the innovative and workable solutions· Our teachers have shown the resilience and tremendous sense of adaptability to accept the new changes to continue the uninterrupted journey of education· The online teaching methods to make learning interesting and joyful is the biggest achievement of our teacher in the present circumstances·

During these difficult times we came across cases where students faced lack of resources in terms of poor Internet connectivity and non-availability of devices etc. But our Vidyalayas have worked out a suitable strategy to address these issues by constantly talking to parents, students and other stake holders who could help them. The impact made due to the unprecedented pandemic was massive and complex but the response by our teachers and Vidyalaya as a whole was equally innovative and pragmatic. We must seize this opportunity to establish the new ways and methods to address the need of education. Online teaching strategies will continue to guide

and shape our future course of education.

In KendriyaVidyalayas we are optimistically looking beyond the Pandemic phase. The NEP 2020 has stipulated that attaining 'Foundational Literacy and Numeracy' for all children must become an immediate national issue. Keeping that in mind the department of school education has launched a national mission called "National Initiative for Proficiency in Reading with Understanding and Numeracy (NIPUN Bharat) on 05.07.2021.

The Split-up of Syllabus has been prepared keeping in view the objective and goals mentioned in NIPUN BHARAT document. The activities to improve the foundational language and literacy as envisaged in document are as follows: -

The key components in Foundational Language and Literacy are:

- Oral Language Development: The experiences in oral language are important for developing skills of reading and writing.
- Phonological Awareness: This domain includes the competencies of word awareness, rhyme awareness, and awareness of sounds within words which should emerge from their meaningful engagement withlanguage.
- Decoding: This domain includes competencies of print awareness, akshara knowledge and decoding, and word recognition
- Vocabulary: This domain includes the competencies of oral vocabulary, reading/writing vocabulary, and morphological analysis of words·

- Reading Comprehension: This domain covers the competencies of understanding texts and retrieving information from them, as well as interpreting texts.
- Reading Fluency: Refers to the ability to read a text with accuracy, speed (automaticity), expression (prosody), and comprehension that allows children to make meaning from thetext
- Concept about Print: Children need exposure to different types of print rich environment to develop the skill of comprehension.
- Writing: This domain includes the competencies of writing akshara and words as well as writing forexpression.
- Culture of Reading/Inclination towards Reading: Involves the motivation to engage with a wide variety of books and other readingmaterials.

## Foundational Numeracy and Mathematics Skills

It means the ability to reason and to apply simple numerical concepts in daily life problem solving. The development of prenumber and number concepts, knowledge and skills of comparing, seriation, classification and recognizing patterns during pre-school serves as a foundation for mathematics learning in early primary classes. The major aspects and components of early mathematics are:

Pre-Number Concepts: Count and understand the

#### numerationsystem

- Numbers and operations on numbers: Learn conventions needed for mastery of Mathematical techniques such as the use of a base ten system to represent numbers
- Measurement: Understand and use standard algorithms to perform operations of addition, subtraction, multiplication and division on numbers up to three digits
- Shapes and Spatial Understanding: Perform simple computations in her/his own way up to three-digit numbers and apply these to their day to life activities in different contexts
- Patterns: Learn vocabulary of relational words to extend his/her understanding of space and spatialobjects·

It is also worth mentioning that once the Vidyalaya re-opens the Covid protocols such as use of masks and frequent handwashing should be strictly adhered too. Apart from this, maintenance of physical distancing and implementing public health measures (SOPs) should be given paramount emphasis.

We have a very encouraging feedback on the interaction with parents during pandemic times. It needs to be continued and strengthened to facilitate our students a better and conducive atmosphere at their homes as well as the support and guidance expected of them. It has also been found that with elder siblings were of great help to their younger brother and sister. Similarly, society members also come forward during this pandemic timeandextended their helping hand in redressing the problems. Our Vidyalayas must be a role model for such activities where more such

interactions should be conducted to achieve the desire goal. We may also invite the speakers who can motivate our teachers and students alike on different issues of importance.

I am hopeful that the split-up of syllabus prepared by the consultative efforts of various Regions will be of a great help to plan the academic session 2021-22.

Nidhi Pandey Commissioner KVS

### KENDRIYA VIDYALAYA SANGATHAN

### **SPLIT UP OF SYLLABUS**

CLASS: I SESSION: 2021 – 22 SUBJECT: ENGLISH

S.N	MONTH/	NAME OF THE	KEY	LEARNING OUTCOMES	SUGGESTED ACTIVITIES
O	NO. OF	LESSON	CONCEPTS		
	PERIODS				
1.	JULY/ 12	SCHOOL	Conversation	Talks about self/ in English/ home	1.Talk about self (one to one interaction and
		READINESS		language.	also through sample videos.)
		PROGRAMME	Discussion	Listens to greetings and polite	2. Virtual tour of the Vidyalaya.
				forms of expression and responds.	2. Narrate stories through pictures, puppets and
				Recites poems / rhymes with	videos
			Recitation	actions.	https://www.youtube.com/watch?v=zE8RxF9Y
					<u>90k</u>
			Creativity	Draws/scribbles in response to	3. Sings/recites collectively poems/rhymes/
			-Drawing	poems and stories.	songs with action.
				Names familiar objects seen in	Art integrated
				pictures.	4. Draw /colour a given picture by watching a
			Story telling	Responds orally( in any language	demo <u>.</u>
				including sign language) to	5. Join / trace the dots and colour.
				comprehension questions	6. Thumb printing.
			Readiness	Associates colours with pictures.	https://www.youtube.com/watch?v=CdnWcBC
			Demonstration	Carries out simple instructions.	<u>S9Zw</u>
			•		7. Vegetable printing.
				Precautions and safety	https://www.youtube.com/watch?v=K0SbQKi
				measures for Covid 19	AoCE
					8. Thread painting.
					9. Spray paint a given picture
					10. Make a collage.
					11. Match colours with objects/pictures.

			Auditory discrimination  Sequential thinking Phonics  Writing	Recognizes sounds.  Recognizes letters and their sounds.  Differentiates between small and capital letters.	12. Make clay models of objects giving their name and colour.  https://www.youtube.com/watch?v=82yIPwlm 8Vg 13. Name common objects when pictures are shown. 14. Make letters of the alphabet using straw, seeds, sticks etc. 15. Sounds of animals, different bells and so on. 16. Sequence daily routine activities / events in a story narrated. 17. Recite the sounds of the letters following the rhyme and also in isolation. 18. Videos on safety during the pandemic. 19. Writing small and capital letters https://www.youtube.com/watch?v=iTF0AhQj U0k
2.	AUGUST/ 12	UNIT 1 - A HAPPY CHILD & THE THREE LITTLE PIGS	Recitation Rhyming words  Comprehensio n questions Opposites  Describing	Recites poems / rhymes with actions.  Responds orally to comprehension questions  Associates colours with pictures.	1.Recitation, new words, rhyming words, screen sharing. <a href="https://www.youtube.com/watch?v=up_yL6J4h">https://www.youtube.com/watch?v=up_yL6J4h</a> Cs  2. Comprehension questions - Watching a video, /ppt and opposites. <a href="https://drive.google.com/file/d/1LcPAPt6Kg1yJOUM8ZuX12PG-VsVt4Xrm/view?usp=sharing">https://drive.google.com/file/d/1LcPAPt6Kg1yJOUM8ZuX12PG-VsVt4Xrm/view?usp=sharing</a> Art integrated

			Words Phonics	Names familiar objects seen in pictures.  Carries out simple instructions.  Draws/scribbles in response to poems and stories.  Digital text book https://diksha.gov.in/play/collection/do_3130015488704593921168?contentType=TextBook	3.Identifying and drawing emotions.(emojis) https://www.youtube.com/watch?v=UaicIsHLv AE  4. Matching Colours with their names. 5 Describing words -flash cards/ppt for using the describing word. 6.AAC Activity After the students listen to the poem they may be asked questions such as 'Where does the child live?' etc., The interaction should move on to a discussion about different kinds of houses. https://www.youtube.com/watch?v=UaicIsHLv AE 7. Naming/ identifying different kinds of houses from pictures , models and screen sharing. 8. AAC activity Students are shown the video which will give information on different animals and birds who attended the birthday party, and the objects seen in the video. Comprehension questions may be asked to elicit responses from students. The video is shown again and students may be asked to draw their favorite animal/bird seen in the video.  9. Word building using sliders. 10.Reading the text by screen sharing.
3.	SEPTEMBER	Unit 2 AFTER A	Recitation Rhyming	• Recites poems rhymes with action	1.Recitation, new words, rhyming words,

BATH & THE BUBBLE, THE STRAW AND THE SHOE	words Opposites Reading the lesson Spellings Concept of float and sink Role play	<ul> <li>Draws scribbles in response to story and poems</li> <li>Responds orally to comprehension questions related to stories and poems</li> <li>Listens to instructions and draws pictures.</li> <li>Identifies characters and sequence of the story and asks questions about the story.</li> <li>Draws lines straight, curved and slanting such as drawing a tree, a hut, a box, etc. integrated with mathematics ie. learning shapes also.</li> <li>Recognizes letters and sounds.</li> <li>Carries out simple instructions such as Shut the door. Bring me the book.</li> <li>Text book link https://drive.google.com/file/d/18y4</li> <li>O4U1rp8VHU8kxjAZVU1QHos6L</li> <li>Z5Dy/view</li> </ul>	screen sharing with power point presentation and video.  2. Comprehension questions.  3. Matching the pairs like book and pen, cup and saucer  4. Reading the text book by sharing the screen.  5, Showing video of the story and asking questions.  6. Activity – things that float and sink, put the objects under correct heading- float /sink  7. Completing text book exercises by sharing the screen.  Art integrated  8. Drawing and also blowing bubbles using soap water.  Music integrated  https://www.youtube.com/watch?v=HRwUMD  8UQK4  AAC activity  The students may be asked questions in such a way as to elicit from them words such as 'brother' 'bread' 'branch' etc., making them practice the consonant blend.
UNIT 3 ONE LITTLE KITTEN & LAALU AND PEELU	Recitation Rhyming words Spellings	<ul> <li>Recites poems rhymes with action</li> <li>Draws scribbles in response to</li> </ul>	<ol> <li>Recitation, new words, rhyming words, screen sharing with power point presentation and video.</li> <li>Comprehension questions.</li> <li>PPT on animals, and talking about the size, habitat of the animals</li> <li>Reading the textbook by sharing the screen.</li> </ol>

				story and poems	5. Showing video of the story and asking
			Colours	• Responds orally to	questions
			Colouis	comprehension questions related to	PPT Link
			Facial	stories and poems	https://www.youtube.com/watch?v=xw-
			expressions	• Listens to instructions and draws	S3Gj2J1o
			expressions	pictures.	Performance art integrated
			3letter words	1 *	6. Conversation based on role play.
			Sietter Words	• Draws lines straight, curved and	Craft integrated
				slanting such as drawing a tree, a	7.Making stick puppets of animals.
			Role play	hut, a box, etc. integrated with	https://www.youtube.com/watch?v=eVvFZZ9J
			Role play	mathematics i.e. learning shapes	kkE
				also.	8. Making paper bags.
				Recognizes letters and sounds	o. Making paper ougs.
				• Listens to English words,	AAC activity
				greetings, polite forms of	The students may be asked about the
				expression, simple sentences,	different animals/birds.They may be further
				responds in English or the home	asked about the homes of these
				language of the story and asks	animals/birds. Students may respond in
				questions about the story	English/home language. Then students
				m +1 1111	may be asked to draw the home of any
				Text book link	animal/bird.
				https://drive.google.com/file/d/15Si	https://www.youtube.com/watch?v=7Nlalqi
				Zc4ZSkqfr_8tamA3Jd-JDsrJCYT-	QMIQ
				<u>I/view</u>	<u> </u>
				D - :'4 / -1 :'41	1.Recitation, new words, rhyming words,
		UNIT 4		Recites poems / rhymes with	screen sharing with power point presentation
4.	OCTOBER/ 9	ONCE I SAW A	Recitation,	actions.	and video.
		LITTLE BIRD	Rhyming	D 1 11 - 4	https://www.youtube.com/watch?v=fKWRk0I
		&	words	Responds orally to comprehension	XotI
		MITTU AND		questions	
		THE YELLOW	Comprehensio		2. Comprehension questions.
			1		1

MANGO	1.	TT ' 1 1' ' 1 1 1'	<u> </u>
MANGO	n questions	Uses simple adjectives related to	
		colour.	
	Describing	Names familiar fruits and	3. Video on birds, and talking about the size,
	words	vegetables in pictures.	colour and sounds of some known birds.
	Recognising		https://www.youtube.com/watch?v=xw-
	fruits and		S3Gj2J1o
	vegetables	Writes simple words like fan, leg,	
		sat, bun etc.	4. Matching the fruit /vegetable to its tree
	Spelling		https://www.youtube.com/watch?v=WM NWlr
		Identifies characters and sequence	<u>Q -A</u>
		of a story	5.Phonics -Vowel sounds video
			https://www.youtube.com/watch?v=LtY037TN
		Draws/scribbles in response to	<u>6Fo</u>
		poems and stories.	
			Performance Art integrated
		Text Book link	6.Role play
		https://diksha.gov.in/play/collection	Art integrated
		/do 3131034749967728641957?co	7.Draw and colour a parrot
		ntentType=TextBook	https://www.youtube.com/watch?v=DLgb2qJw
		7.	9Uk
			AAC activity
			The parent may tell a folk story in mother
			tongue, with questions in between to
			ensure that learner has understood; The
			theme to be on love and care for
			animals/birds/ living creatures. The same
			may be repeated after a few days,
			introducing English words and phrases.
			introducing English words and pillases.
		Recites poems / rhymes with	1.Recitation, new words, rhyming words,
		actions.	screen sharing with power point presentation
 <u>l</u>			1 3313311 Bliating Willips Well point presentation

			T	T	1
			Recitation	Uses prepositions like in, on etc	and video.
	NOVEMBER/	UNIT 5	Rhyming		https://www.youtube.com/watch?v=Ebnra7c2a
5.	12	<b>MERRY-GO-</b>	words	Responds orally to comprehension	<u>Nk&amp;t=81s</u>
		ROUND &	Prepositions	questions	2. Comprehension questions.
		CIRCLE			https://www.youtube.com/watch?v=K8fqjADn
			Comprehensio	Talks about a fair and things seen	<u>Uhw</u>
			n questions	in a fair.	3. PPT on a fair, the various things seen there.
					https://drive.google.com/open?id=1oYGLJVbR
			Singular-Plural	Identifying shapes	kJO-BCCWmpxF9Az-2mXw05Om
			Shapes		Music integrated
			1		4. Video and Blocks of different shapes are
					shown
					https://www.youtube.com/watch?v=w6eTDfkv
				Produces words with "ou" blends	<u>Pmo</u>
				like around, round, sound etc	
			Phonics		5. Video on "ou" sounds
					https://youtu.be/T7i9kdU-v4Q
				Draws in response to poems and	
				stories	Art integrated
					6. Drawing a circle and objects and things that
				Text book link	are in the shape of a circle.
				https://drive.google.com/file/d/1LT	https://www.youtube.com/watch?v=dhiy00COs
				<u>kuhyn4BrXc9qaX-</u>	$\underline{WQ\&t=33s}$
				fu_AgHH7nYWASzL/view	
					AAC activity
					The parent may draw small pictures or
					show picture of dog, hen, cat, pig, ant, and
					so on. The first and the last letters of the
					word may be provided if need be, and
					gradually learners may be encouraged to
					write complete words.

UNIT 6 IF I WERE AN APPLE & OUR TREE MURALI'S MANGO TREE	Recitation Rhyming words Comprehensio	Recites poems / rhymes with actions.  Responds orally to comprehension questions  Uses simple prepositions like in,	<ol> <li>Recitation, new words, rhyming words, screen sharing with power point presentation and video.</li> <li>Comprehension questions.</li> <li>Importance of trees -song</li> </ol>
	n questions Prepositions Phonics	Names familiar fruits and vegetables in pictures.	https://www.youtube.com/watch?v=z9aJpn9x8  W 4. PPT of the poem https://drive.google.com/file/d/1_Iv2ZpeYuF11 81zy9gXRmvbJ09UFuXOB/view 5.Reading the textbook by sharing the screen.
	Speaking	Draws in response to poems and stories.	6. Video of the story and asking questions.  Performance Art integrated  7. Speaking about a fruit dressed like it.  7. Sentence making beginning with, If I were  8. Listing things found on trees.
		Text book link https://www.youtube.com/watch?v =Pn3atb_T2L8	Art integrated  9. Draws and colours fruits.  10.Making Fruits with clay <a href="https://www.youtube.com/watch?v=o29xueUw">https://www.youtube.com/watch?v=o29xueUw</a> AUk&t=7s
			AAC activity Since students are at home, real objects may be used instead of/ along with pictures; such as banana, apple, grape, leaf, bird etc. Learners may be encouraged to name the object as well as the colour. The parent may also talk about different

6.	DECEMBER/ 9	UNIT 7 A KITE& SUNDARI	Recitation Rhyming words Comprehensio n questions	Recites poems / rhymes with actions.  Responds orally to comprehension questions  Identifies characters and sequence of a story	kinds of leaves: on the banana tree, grapevine, apple tree etc.  1.Recitation, new words, rhyming words, screen sharing with power point presentation and video.  2. Comprehension questions.
			Sequencing Phonics	Produces words with "oo" sound.  Text book link https://diksha.gov.in/play/collection /do_3131034749967728641957?co ntentType=TextBook	3. Sequencing a picture story. <a href="https://www.youtube.com/watch?v=LxC9bgtPf">https://www.youtube.com/watch?v=LxC9bgtPf</a> WQ <a href="https://www.youtube.com/watch?v=FpnAqdukzLM">https://www.youtube.com/watch?v=FpnAqdukzLM</a> 4. Listing things that fly in the sky
			Sound words	Associates words with pictures.	5. Video on "oo" sound words <a href="https://www.youtube.com/watch?v=6xKSI-ATOE">https://www.youtube.com/watch?v=6xKSI-ATOE</a>
			Spelling	Draws in response to poems and stories.	Music integrated  6. Short play way of recitation of the rhyme1,  2, 3, 4, 5, once I caught a fish alive with sound words -Whoosh, Woof, Shoo, Blow etc.  7. Spell words using picture clues.  Art integrated  8. Drawing Day and Night sky, a kite etc  https://www.youtube.com/watch?v=sCY7cuPb  Obw

7. JANUARY/12  THE LITTLE TIGER AND THE MOSQUITO  Reading the lesson Speaking Picture reading  Titure reading the lesson by wearing masks.  Titure to to the lesson by wearing masks.  Titure to to the lesson by wearing masks.  Titure to to the lesson by wearing masks.  Titure to the lesson by be reading						AAC activity Making a kite using newspaper available at home and experiencing the joy of flying it with the help of your parent https://www.youtube.com/watch?v=dpbR-
7. JANUARY/12    THE LITTLE THE TIGER AND THE MOSQUITO					1. Recites poem with actions.	
TURTLE THE TIGER AND THE MOSQUITO  Reading the lesson Spellings Speaking Picture reading  Text book link https://drive.google.com/file/d/1U4t pxpw7 KDfiGRQDJIfO9txDqrbH8 pr/view  Spew  Text book link https://drive.google.com/file/d/1U4t pxpw7 KDfiGRQDJIfO9txDqrbH8 pr/view  Spellings  Comprehension questions related to story and poem. 3. Identifies characters and sequence of a story and asks questions about the story. 4. carries out simple instructions such as Crawl , hide, stand etc 5. Talks about self /situations/ pictures in English. Spellings  Speaking Text book link https://drive.google.com/file/d/1U4t pxpw7 KDfiGRQDJIfO9txDqrbH8 pr/view  Text book link https://drive.google.com/file/d/1U4t pxpw7 KDfiGRQDJIfO9txDqrbH8 pr/view  Text book link https://www.youtube.com/watch?v=Nm RHAxE2gpc&list=PL4G8rJ0lwSQ4B7-B hxlb3xm9F2ql02zD&index=29  Craft integrated:Making a mask of a tiger https://www.youtube.com/watch?v=k5DCt0	7.	JANUARY/12	UNIT-8			
THE TIGER AND THE Words  Reading the lesson  Spellings  Speaking  Picture reading  Picture reading  Picture reading  Picture reading  Picture reading  Picture reading  Text book link https://drive.google.com/file/d/1U4t pxpw7 KDfiGRQDJIf09txDqrbH8 rp/view  Reading the lesson  Spellings  Text book link https://drive.google.com/file/d/1U4t pxpw7 KDfiGRQDJIf09txDqrbH8 rp/view  Reading the lesson by wearing masks and the lesson by sharing the poem.  Spellings  Text book link https://drive.google.com/file/d/1U4t pxpw7 KDfiGRQDJIf09txDqrbH8 rp/view  Reading the lesson by sharing the screen and video. https://www.youtube.com/watch?v=BJqeU x8X/WI  2. Comprehension questions based on the poem.  3. Reading the text book by sharing the screen and video. https://www.youtube.com/watch?v=BJqeU x8X/WI  2. Comprehension questions based on the poem.  3. Reading the text book by sharing the screen and video. https://www.youtube.com/watch?v=BJqeU x9X/WI  2. Comprehension questions based on the poem.  3. Reading the text book by sharing the screen and video. https://www.youtube.com/watch?v=BJqeU x9X/WI  2. Comprehension questions based on the poem.  3. Reading the text book by sharing the screen and video. https://www.youtube.com/watch?v=BJqeU x9X/WI  2. Comprehension questions based on the poem.  3. Reading the text book by sharing the screen and video. https://www.youtube.com/watch?v=BJqeU x9X/WI  2. Comprehension questions based on the poem.  3. Reading the text book by sharing the poem.  4. Showing picturisation of the story in you tube.  5. Dramatization of the lesson by wearing masks and the poem.  6. Picture reading by sharing the picture card.  7.Lesson video. https://www.youtube.com/watch?v=Nm RHAxE2gpc&list=PL4G8rJ0lwSQ4B7-B hxlb3xm9F2ql02zD&index=29  Craft integrated:Making a mask of a tiger https://www.youtube.com/watch?v=k5DCt0				Recitation		
AND THE MOSQUITO  3.Identifies characters and sequence of a story and asks questions about the story. 4. carries out simple instructions such as Crawl , hide , stand etc 5. Talks about self /situations/ pictures in English.  Spellings  Speaking  Picture reading  Text book link https://drive.google.com/file/d/1U4t pxpw7 KDfiGRQDJIfO9txDqrbH8 rp/view  Text book link https://drive.google.com/file/d/1U4t pxpw7 KDfiGRQDJIfO9txDqrbH8 rp/view  Text book link https://www.youtube.com/watch?v=Nm RHAxE2gpc&list=PL4G8rJ0IwSQ4B7-B hxlb3xm9F2ql02zD&index=29  Craft integrated:Making a mask of a tiger https://www.youtube.com/watch?v=k5DCt0			_	DI'		
Speaking Speaking Picture reading  Speaking Speaking Speaking Picture reading  Speaking Speak			_	, , ,		
Opposites  Reading the lesson  Spellings  Spellings  Speaking  Picture reading  Picture reading  Text book link https://drive.google.com/file/d/1U4t pxpw7 KDfiGRQDJIfO9txDqrbH8 reading  Toty bow link https://drive.google.com/file/d/1U4t pxpw7 KDfiGRQDJIfO9txDqrbH8 reading  Text bow link https://www.youtube.com/watch?v=Nm RHAxE2gpc&list=PL4G8rJ0lwSQ4B7-B hxlb3xm9F2ql02zD&index=29  Craft integrated:Making a mask of a tiger https://www.youtube.com/watch?v=k5DCt0				Words		·
Reading the lesson  Spellings  Spellings  Speaking  Text book link https://drive.google.com/file/d/1U4t Picture reading  Text book link pxpw7 KDfiGRQDJIfO9txDqrbH8 rp/view  Text book link pxpw7 KDfiGRQDJIfO9txDqrbH8 Text book by sharing the screen .  4. Showing picturisation of the lesson by wearing masks .  6. Picture reading by sharing the screen .  7. Lesson video. https://www.youtube.com/watch?v=Nm RHAxE2gpc&list=PL4G8rJ0IwSQ4B7- B hxlb3xm9F2ql02zD&index=29  Craft integrated:Making a mask of a tiger https://www.youtube.com/watch?v=k5DCt0				Opposites	ı •	-
Spellings   5. Talks about self /situations/ pictures in English.   6. Gets phonemic awareness   5. Dramatization of the story in you tube.   5. Dramatization of the lesson by wearing masks   6. Picture reading   7. Lesson video.   7. Lesson video.   7. Lesson video.   6. Picture reading   7. Lesson video.   7. Lesso						2. Comprehension questions based on the
pictures in English. 6. Gets phonemic awareness.  Speaking  Text book link https://drive.google.com/file/d/1U4t pxpw7 KDfiGRQDJIfO9txDqrbH8 rp/view  Text book link https://drive.google.com/file/d/1U4t pxpw7 KDfiGRQDJIfO9txDqrbH8 rp/view  Screen . 4. Showing picturisation of the story in you tube. 5. Dramatization of the lesson by wearing masks . 6. Picture reading by sharing the picture card. 7. Lesson video. https://www.youtube.com/watch?v=Nm RHAxE2qpc&list=PL4G8rJ0lwSQ4B7- B hxlb3xm9F2ql02zD&index=29  Craft integrated:Making a mask of a tiger https://www.youtube.com/watch?v=k5DCt0				•	, , ,	•
Speaking  Text book link https://drive.google.com/file/d/1U4t pxpw7_KDfiGRQDJIf09txDqrbH8 rp/view  Speaking  Text book link https://drive.google.com/file/d/1U4t pxpw7_KDfiGRQDJIf09txDqrbH8 rp/view  4. Showing picturisation of the story in you tube. 5. Dramatization of the lesson by wearing masks . 6. Picture reading by sharing the picture card. 7.Lesson video. https://www.youtube.com/watch?v=Nm RHAxE2qpc&list=PL4G8rJ0lwSQ4B7- B_hxlb3xm9F2ql02zD&index=29  Craft integrated:Making a mask of a tiger https://www.youtube.com/watch?v=k5DCt0				lesson		, ,
Speaking  Text book link https://drive.google.com/file/d/1U4t pxpw7_KDfiGRQDJIfO9txDqrbH8 reading  Text book link https://drive.google.com/file/d/1U4t pxpw7_KDfiGRQDJIfO9txDqrbH8 rp/view  tube.  5. Dramatization of the lesson by wearing masks .  6. Picture reading by sharing the picture card. 7.Lesson video. https://www.youtube.com/watch?v=Nm RHAxE2qpc&list=PL4G8rJ0lwSQ4B7- B_hxlb3xm9F2ql02zD&index=29  Craft integrated:Making a mask of a tiger https://www.youtube.com/watch?v=k5DCt0				Spellings	ı ·	
Speaking				Openings	o. Gets phonerme awareness.	
Picture reading  pxpw7_KDfiGRQDJIfO9txDqrbH8 reading by sharing the picture card.  7.Lesson video.  https://www.youtube.com/watch?v=Nm RHAxE2gpc&list=PL4G8rJ0lwSQ4B7-B_hxlb3xm9F2ql02zD&index=29  Craft integrated:Making a mask of a tiger https://www.youtube.com/watch?v=k5DCt0				Speaking		5. Dramatization of the lesson by wearing
reading  card. 7.Lesson video.  https://www.youtube.com/watch?v=Nm RHAxE2gpc&list=PL4G8rJ0lwSQ4B7- B hxlb3xm9F2ql02zD&index=29  Craft integrated:Making a mask of a tiger https://www.youtube.com/watch?v=k5DCt0						
7.Lesson video.  https://www.youtube.com/watch?v=Nm RHAxE2gpc&list=PL4G8rJ0lwSQ4B7- B_hxlb3xm9F2ql02zD&index=29  Craft integrated:Making a mask of a tiger https://www.youtube.com/watch?v=k5DCt0					<del>* * _ </del>	
https://www.youtube.com/watch?v=Nm RHAxE2gpc&list=PL4G8rJ0lwSQ4B7- B_hxlb3xm9F2ql02zD&index=29  Craft integrated:Making a mask of a tiger https://www.youtube.com/watch?v=k5DCt0				reading	rp/view	
RHAxE2gpc&list=PL4G8rJ0lwSQ4B7-Bhxlb3xm9F2ql02zD&index=29  Craft integrated:Making a mask of a tiger https://www.youtube.com/watch?v=k5DCt0						
B hxlb3xm9F2ql02zD&index=29  Craft integrated:Making a mask of a tiger https://www.youtube.com/watch?v=k5DCt0						
https://www.youtube.com/watch?v=k5DCt0						
https://www.youtube.com/watch?v=k5DCt0						
						UlroY

UNIT – 9 CLOUDS ANANDI' RAINBO'	Recitation	1. Recites poem with actions.  2. Responds orally to comprehension questions related to story and poem.  3. Recognizes different colours of Rainbow.  4. Recognizes letters and their sounds A-Z differentiates between small and capital letters.  5. Writes about self.  6. Uses "am " and "have" Properly  Text book link https://drive.google.com/file/d/1rE	Performance art: Dramatization by wearing masks  SUGGESTED AAC: Child will make a tortoise using a coconutshell by taking help from a family member. https://youtu.be/FNQhTeEf8D4  1. Recitation, new words, rhyming words, screen sharing with power point presentation and video.  2. Comprehension questions based on the poem.  3. Reading the text book by sharing the screen  4. Word web  5. A youtube link on rainbow http://www.youtube.com/watch?v=tRNy2i75tCc  6. More poems on rain and clouds.
		Properly  Text book link https://drive.google.com/file/d/1rE	http://www.youtube.com/watch?v=tRNy2i7 5tCc
	Myself Usage of "am" and "have"	m7kURQoahpAO8Tqs_2b4uKGO PUZK4f/view	7. DIKSHA LINK <a href="https://diksha.gov.in/play/collection/do-3131034749967728641957?referrer=utm-source%3Dmobile%26utm_campaign%3Dshare_content&amp;contentId=do_313189">https://diksha.gov.in/play/collection/do_3131034749967728641957?referrer=utm_campaign%3Dshare_content&amp;contentId=do_313189</a>

8. FEBRUAR	RY/ UNIT -10 FLYING MAN & THE TAILOR AND HIS FRIEND	Recitation Rhyming words Reading the lesson different professions Value of friendship Writing Hand writing	<ol> <li>Recites poem with actions.</li> <li>Responds orally to comprehension questions related to story and poem.</li> <li>Recognizing different professions</li> <li>Values friendship.</li> <li>Role play.</li> <li>Writes simple sentences individually.</li> <li>Improves handwriting</li> <li>Text book link https://drive.google.com/file/d/17K kwXzFeOnCDAUkEMWGSREnz Nt_KrbqS/view</li> </ol>	8.ART INTEGRATED: Draw a rainbow and colour it. https://www.youtube.com/watch?v=YCtdtr0 TdBw  1. Recitation, new words, rhyming words, screen sharing with power point presentation and video.  2. Comprehension questions based on the poem.  3. Reading the text book by sharing the screen.  4.PPT LINK https://drive.google.com/open?id=1WVr thOePlzmnxrubYDlevg3j7QGugaEv  5.What they see in the sky during day and night. https://www.youtube.com/results?sp=mAEB&search_query=things+you+see+in+the+night+sky 6.Make a friendship band writing the name (of your friend) on it. https://www.youtube.com/watch?v=Pn3 atb_T2L8
------------	---	--	--	--

Role play Each child will be asked to dress u community helpers and speak a fe about themselves.		7. Performance art :Role play
		Each child will be asked to dress up as a community helpers and speak a few lines about themselves. <a href="https://www.youtube.com/watch?v=eA2bT">https://www.youtube.com/watch?v=eA2bT</a>

## KENDRIYA VIDYALAYA SANGATHAN SPLIT OF SYLLABUS

CLASS: II SESSION: 2021-22 SUBJECT ENGLISH

S	MONTH/	NAME OF THE	KEY CONCEPT	LEARNING OUTCOMES	SUGGESTED ACTIVITIES
N O	NO. OF PERIODS	LESSON			
1	APRIL, MAY UNIT-1&2 (14)	FIRST DAY AT SCHOOL (POEM)	Recitation Rhyming words	Listens for information about the child's feelings on his first day at school. Listens to the new words and sentences. Shows enthusiasm to listen to the poems	Recitation, new words, rhyming words, screen sharing with power point presentation and video.
			Spelling	Writes the new words— wonder, drawing, stares, Gran, puppy, first related to the poem.	2. Missing letters / Jumbled words. 3. Ordinal Numbers  MATHEMATICS
			Reading Comprehension		4. Comprehension questions.
			-ing words	> Reads the poem and comprehends it.	5ing words - power point, drawing and writing the action words seeing the stick diagram, completing the
				> Uses -ing words in speech and writing	sentence using -ing words.  ART
			Word building	Constructs sentences to describe pictures using the correct -ing words.	6. Word building -making new words from a given word.
			Naming words		7. Naming/ writing the things in the school bag/ in the room. Underlining the naming words in a sentence.
			Self-expression about online class	<ul> <li>Builds vocabulary by making new words using the letters from a given word</li> </ul>	Teacher asks students to imagine and write how they felt on their first day of online class– AAC activity
				> Identifies and names the naming words	

	HALDI'S ADVENTURE	Loud Reading	<ul> <li>Expresses verbally/ written formhis/her experience on his/ her first day of online class.(happy/ sad/ excited, what is the thing they liked the most)</li> <li>Identifiescharacters- Haldi and Smiley, andsequences events in the story.</li> </ul>	Power point presentation, video –     new words and meanings. Reading  the toyt by charing the carear.
		Reading Comprehension	<ul> <li>Reads the lesson and comprehends it.</li> <li>Responds to the textual questions.</li> </ul>	the text by sharing the screen.  2. Comprehension questions, reference to context and loud reading by the students.  3. Punctuating the sentences-ppt &
		Punctuation Positional words	Uses capital letters, question mark and full stop to punctuate the given sentence.	written work 4.Using before, after
		Past tense Phonics and word building	<ul> <li>Uses before / after to fill in the blanks.</li> <li>A child's daily routine - illustratesevents using before / after</li> <li>Recognises and identifies words ending</li> </ul>	5. Underlining -ed words in the lesson Identify the picture and spell the word, Then, write the first letter of the word. Finally join the first letter of each picture and form a new word
			<ul> <li>with -ed in the lesson.</li> <li>Spells the picture word and writes the first letter of each picture. Finally joins the first letter of each picture and form a new word.</li> </ul>	
		Creative Writing	Eg	The Paddling Pool -AAC activity Draw picture and write a few sentences using pronouns about the picture ( clues are written by asking the students the things seen

ords, rhyming g with power and video.
animals and
uestions.
ver point, sing can, cannot
king new words
ents to imagine phrase " If I
draw a picture write the things c activity

	JUNE UNIT-2	I WANT	Loud Reading	<ul> <li>Listens to the poem and writes few sentences about the things the OCTOPUS loves to do.</li> <li>Identifies characters- Little Monkey,</li> </ul>	Power point presentation, video –     new words and meanings. Reading
	(5)			wise woman, giraffe, elephant, and zebra and sequences events in the story.	the text by sharing the screen.  PUPPET
			Spelling	➤ Writes the new words – wonder, drawing, stares, Gran, puppy related to	2. Missing letters / Jumbled words.
			Speaking/ writing about favourite animal/ bird	<ul><li>the poem.</li><li>Speaks about his/her favourite animal/bird using hints.</li></ul>	3. Pictures of animals/ birds with hints.
			Reading Comprehension	ond using mins.	4. Comprehension questions and loud reading by the students.
			Collective nouns	<ul><li>Reads the lesson and comprehends it.</li><li>Responds to the textual questions.</li></ul>	5. Ppt on collective nouns for animals, Naming the collection of animals.
			Creative writing	Uses collective nouns for groups of animals.	6. What would you do if you had a magic wand? AAC activity My name is I live in
				➤ Completes the story.	If I had a magic wand I would
3	JULY UNIT-3 (12)	A SMILE (POEM)	Recitation Rhyming words	Listens to the new words and sentences. Shows enthusiasm to listen to the poems.	Recitation, new words, rhyming words, screen sharing with power point presentation and video.
			Spelling		2.Jumbled words / Missing letters
				➤ Writes the new words – wrinkles, secret, hiding, smile related to the	
			Reading	poem.	3. Comprehension questions.

		Comprehension		
		Silent letters	> Reads the poem and comprehends it.	4. silent letters - power point, Encircling the silent letters in the given words.
		Phonics(Quiz)	➤ Identifies silent letters in each word.	5. Quiz -ppt.
		Self- expressionabout an experience which made them	<ul> <li>Listens for clues and names the thing.</li> <li>E.g.: It is red coloured fruit, starts with letter "a"</li> </ul>	5. Teacher asks students to narratean experience which made them cry/ laugh – AAC activity
		cry/ laugh	Narrates an incident which made him/ her cry/ laugh	
	THE WIND AND THE SUN	Loud reading	➤ Identifies characters-man, wind and the sun.	1.Reading the text by sharing the screen. Video related to the story.
		Speaking	➤ Dramatises of the story.	2. Allots the children the roles to be played. Make mask and enact the role. (Dramatisation)  CRAFT
		Reading Comprehension		2. Who said it? To whom?
		Listening	➤ Listens to the sentence and tells 'Who said to whom?'	3. The teacher picks any 5 sentences from the story. The child listens and writes it.
		Phonics	➤ Listens and writes simple sentences from the story.	4. children to write and say aloud 5 words with 'w' and 'v'. Ex: wall,wake,van, vet.
		Grammar	➤ Pronounces the Sounds while using 'w' and 'v' in a word.	5. Rhyming / opposite word from the story.
		Verbs		6.Encircle the verbs in the story

			Role Play	<ul> <li>Identifies the Opposites / Rhyming words from the story.</li> <li>Searches and identifies - ing words and Past tense of the verbs given in the story.</li> <li>Writes them in the correct form.</li> </ul>	(The teacher can ask the child to search and circle the words that is being read – Verbs only. Fill in the blanks using the correct form of verbs given.  Roles are allotted to the children, and they make masks speak a few lines as one of the characters AACactivity  CRAFT
				> Enacts as Sun, Wind, and flowers	
4	AUGUST UNIT-4	RAIN (POEM)	Listening / Speaking	>Listens and Recites the poem.	listen to the poem and recites with proper modulation and intonation.
	(12)		Reading comprehension Rhyming Words Naming words(Nouns) Handwriting Word Building	<ul> <li>➤ Identifies the different sounds of rain.</li> <li>➤ Reads the poem and comprehends it.</li> <li>➤ Identifies the things that live in water and draw them.</li> </ul>	<ol> <li>2. Power Point depicting fields, sea, ship,Rain and umbrella.</li> <li>3.different sounds ofrain - audio</li> <li>4. read aloud the poem and writethe rhyming words.</li> <li>5. The teacher encourages the children to draw and name the different things they see in the water</li> <li>ART</li> <li>6.The childrenwrite the poem with proper punctuation.</li> </ol>

		Vocabulary  Creative writing	<ul> <li>Writes the poem in cursive writing.</li> <li>Solves the Puzzles depicted through pictures.</li> <li>Vocabulary building with same ending words.</li> </ul>	8. write similar ending words pairing with their parent .( in chat box of classroom )  9. The teacher gives the image of the Lake / Pond / River / Sea for children to differentiate the water bodies and their observations.  Make a video or stick pictures and
	STORM IN THE	Reading	words.  (own / ot / ay / in )  Differentiates the terms (pond, Lake, sea, river and ocean)  Writes or Talks about 'a Rainy day'	write about "Rainy day". AAC Activity  1. Reading the lesson.
	GARDEN	Reading Comprehension Prepositions	<ul> <li>Reads aloud</li> <li>Comprehends the story.</li> <li>Orally answers to questions related to Where? Who? Why? and writes them.</li> <li>Uses position words in speech and writing.</li> </ul>	<ol> <li>Comprehension questions, reference to context and loud reading by the students.</li> <li>Power point on prepositions – in, on, over, under, behind, near. Draw the picture and write the position of the object.</li> </ol>
		Vocabulary  Onomatopoeia words	Identifies the sounds heard and names it.	4. Audio sounds of bell, door, whistle, thunder, chirping of birds, pouringrain, ambulance etc.  5. The children find the sound words associated with the sound

			Word Building & Vocabulary ea / ie / ai / ee / ou words	Finds the words(sound symbolism) associated with the sound.	a) Sway, Sway -wind b) Zzzak! Zzzak! c) Gadaam! Gudoom!  6.Children to search words with ea / ie / ai / ee / oufrom the lesson. Example: great, friend, snail, cloud, tree, heard, cried, rain, through, feel
			Handwriting	➤ Pronounces and writeswords with ea / ie / ai / ee / ou	7. Pictures of New words through picture (Ppt) ART  8. write neatly in cursive writing.
					, ,
			Creative Writing	➤ Identifies the new words with pictures.	9.Page:67. add more stanzas by changing the action words. – AAC MUSIC
				➤ Watches the video or the teacher writing and writes neatly in cursive.	10. Draw and write a few lines about a snail / an ant.  ART
				Sings more stanzas on the things they would like to do on one fine day in the garden.	
				➤ Draws and writes about the snail and ant.	
5	SEPTEMBER UNIT-5	ZOO MANNERS	Speaking	> Recites the poem.	Listen and Recite the poem. Talk about their favourite animal.
	(12)	(POEM)	Reading Comprehension	Reads and comprehends.	2.Comprehension questions.
			Listening		3. Listen and tick or circle the word that is uttered.
			Phonics		Ex: bat, bit, but, bet

			Listens to the pronunciation of the word and circle the correct one.	4. Listen to the audio and identify the sounds of the animals.
			➤ Identifies the Animal Sounds.	5. Find more words with: cr- cr <b>own</b> cl - cl <b>own</b> ize – s <b>ize</b> ,ump – b <b>ump</b>
		Vocabulary		6. Rhyming words in the poem.
		Grammar	➤ Words with similar sound as in (bump/crow/cloud/prize)	7. Usage of <b>This</b> and <b>That</b> - video Exercises related are practiced. 8. Draw pictures of animals or birds they have seen in the zoo and writes their names.  ART
		Picture Reading	➤ Writes the Rhyming words.	9. Look the picture and fill in the blanks with the picture
			➤ Writes the sentences with 'This ' and 'That'.	word.(Picture reading)- AAC Activity
			> Draws pictures of animals seen in a zoo.	
			<ul> <li>Writes the story using the Nouns seen in the picture and completes the given composition.</li> </ul>	
	FUNNY BUNNY	Reading	> Reads aloud.	1. Narrating story using puppets/ masks of animals.
				PUPPET
		Reading Comprehension	Reads and comprehends.	Reading the story aloud.
				2. Comprehension questions related to the story.

				T	Ţ
			Writing	➤ Listens and tells 'Who said to whom?'	3. Reference to context: Who said? To whom?
			Vocabulary	Rearranges the given words as sentences from the lesson and writes.	4. Jumbled words as sentences from the story to be rearranged in correct sequence.
			Word building	<ul> <li>Constructs meaningful sentences using the opposites of the word given.</li> </ul>	5.The teacher displays a word on the screen and a child is asked to make a sentence using its opposite.
			Phonics	> Writes the Rhyming words.	6. Change the first letter of each word and make another rhyming word.
			Creative Writing		7. Encircle the odd one in the given set of words:
				➤ Identifies odd ones in the set of words.	Ex: cot bat rot not but cut put hut
					8. Pictures story.( P No. 87)  – AAC Activity
				Sees the pictures and narrates/ writes the story.	, and the second
6	OCTOBER UNIT-6 (10)	MR. NOBODY (POEM)	Recitation Rhyming words	Listens for information about a kid who is present in every body's house doing all kinds of mischief but not admitting. Listens to the new words and sentences. Shows enthusiasm to listen to the poem.	Recitation, new words, rhyming words, screen sharing with power point presentation and video.
			Spelling		2.Missing letters / Jumbled words.
				Writes the new words – quiet, mischief, everybody, agree nobody related to the	
			Reading Comprehension	poem.	3. Comprehension questions.
			23p13.13.13.1311	Reads the poem and comprehends it.	4. Fill in the blanks using vowels.

	Vowel sound words		Encircle the words having long vowel sound.
	Personal titles	<ul> <li>Uses a, e, i, o, u to complete a word.</li> <li>Differentiates between long and short vowel sounds.</li> <li>e.g. back, bake; can, cane; tap, tape; Tim, time; bed, bead; cut, cute</li> </ul>	5. Worksheet on abbreviation for titles, names of months, names of days
	Indefinite pronouns: some-, any-, no-, every  Self-expression about pranks played by them.	<ul> <li>Uses abbreviations to shorten a word.</li> <li>Understand that an abbreviation starts with a capital letter and ends with a period.</li> <li>Makes new words using "no", "some" and "every".</li> </ul>	<ul> <li>6. Fill in the blanks using nobody, anybody somebody and everybody.</li> <li>7. Teacher asks students to share the pranks / tricks they played on someone.</li> <li>8. Listen and draw the picture. Name</li> </ul>
	Listening and writing	Uses Indefinite pronouns: some-, any-, no-, every in speech and writing.	him as Mr. Nobody. Now describe him using suitable words.  ART
	Creative writing	Expresses verbally/ written formabout the pranks / tricks they played on someone.	Paste pictures of family members and write their names using Mr./Mrs. Write a few sentences about your family.— AAC activity
		➤ Draws picture of Mr. Nobody by listening to the instructions and describes the picture.	
		➤ Describes what they already know about families by sharing relevant details and facts about their family.	

	CURLYLOCKS AND THE THREE BEARS	Loud Reading	<ul> <li>Identifies characters- Curlylocks, Papa Bear, Mama Bear, Baby Bearand sequences events in the story.</li> <li>1. Power point presentation, video – new words and meanings. Reading the text by sharing the screen.</li> </ul>
		Reading Comprehension	<ul> <li>Reads the lesson and comprehends it.</li> <li>Comprehension questions, reference to context and loud reading by the students.</li> </ul>
		Spelling	Responds to the textual questions.  3.Missing letters / Jumbled words.
		Homophones	<ul> <li>Writes the new words – curly, cottage, bowl, porridge, hungry related to the lesson</li> <li>4. Choose the correct word-ppt &amp; written work</li> </ul>
		Positional words	<ul> <li>Identifies, pronounces, and illustrates common homophones to strengthen skills and understanding</li> <li>5.See the pictures and write the position words.</li> </ul>
		Adjectives	6. Write the words that describe
			<ul> <li>Uses in/ on / near/ under/ besidein speech and writing</li> <li>Circles the words that best describe the picture.</li> </ul>
			<ul> <li>Recognises and identifies describing words in the lesson.</li> <li>e.g.</li> <li>hot, cold, small, big,</li> </ul>
		Creative Writing	Learns about adjectives and how they are used to describe nouns.  hard, lovely, soft, ugly  7. Uses adjectives related to size,
			shape, colour to describe an object AAC activity

		T		
				<ul> <li>Uses adjectives to produce their own piece of creative writing.</li> </ul>
7	NOVEMBER UNIT-7 (13)	ON MY BLACKBOARD I CAN DRAW (POEM)	Recitation Rhyming words	Listens for information about the things the narrator can draw. Listens to the new words and sentences. Shows enthusiasm to listen to the poems  1. Recitation, new words, rhyming words, screen sharing with power point presentation and video.
			Spelling	2.Missing letters / Jumbled words.
			Reading Comprehension	<ul> <li>Writes the new words – gates, wide, lead, chimney, marigolds, straight related to the poem.</li> <li>3. Comprehension questions.</li> </ul>
				> Reads the poem and comprehends it.
			similes	Names the things that are mentioned in the poem, their number and colour.  4. Use the pictures as clues and fill in the blanks.
			Word building Vocabulary	<ul> <li>Understands that similes are words used to compare two things using words "like" and "as"</li> <li>ART</li> <li>5. Power point on singular, plural Writing the words with pictures.</li> </ul>
			Opposites	Gains understanding of the terms singular, plural and learns spellings of words ending with -s, -es, -ies, -ves.  6. Flash cards or simple outline drawings to illustrate the opposites.
			Self-expression on different rooms in a house.	Gains new vocabulary and comprehends basic concepts of  7. Listen to the instruction and colour the things in the room. Now describe the room in your own words.
			Fun activity	opposites in word pairs.  8. Record a conversation on different rooms in your house and things generally kept in itAAC
				Listens actively to colour the picture and then expresses orally/ written form

		about the picture drawn.	
MAKE IT SHORTER	Loud Reading	<ul> <li>Communicates effectively about different rooms in a house.</li> <li>Identifies characters- Akbar, Birbal, minister and sequences events in the story.</li> </ul>	Power point presentation, video – new words and meanings. Reading the text by sharing the screen.
	Reading Comprehension	<ul><li>Reads the lesson and comprehends it.</li></ul>	2. Comprehension questionsand loud reading by the students.
	Spelling	Responds to the textual questions.	3.Missing letters / Jumbled words.
	Speaking	➤ Writes the new words – order, rub, puzzle, erase, court, touch, minister related to the lesson	4. Narrating the story 'Mouse and the pencil".
	Comparative Degree	➤ Describes the connection between the illustrations and words in the form of a story.	5. Flash cards of animals, birds, flowers etc. for teaching comparative degree. Worksheet on comparative degree.
	Listening  Creative Writing	<ul> <li>Adds -er to the adjective to form comparative form of the word.</li> <li>Use comparative degree in speech and writing.</li> </ul>	6. Listen and draw.  e.g. Rajat is taller than Raju.
	Fun activity	➤ Listens and draws	<ul><li>7. Describe an incident that happened in your neighbourhood.</li><li>8.Make a pencil cap using waste material AAC activity.</li></ul>
		Observes and narrates/ writes an incident.	

			➤ Makes a pencil cap.	
DECEMBER UNIT-8 (9)	I AM THE MUSIC MAN (POEM)	Recitation	Listens for information about the musician who loves to play piano and drum. Listens to the new words and sentences. Shows enthusiasm to listen to the poems	Recitation, new words, screen sharing with power point presentation and video.      MUSIC
		Spelling	Writes the new words – music man, far away, play, piano, drum, boomrelated to the poem.	2.Missing letters / Jumbled words.
		Reading Comprehension	Reads the poem and comprehends it.	3. Comprehension questions and loud reading by the students.
		Phonics		
		Grammar	<ul> <li>Distinguishes between "b" and "v" and "v" and "w" sounds and writes the correct word.</li> <li>Develops awareness of word stress</li> </ul>	4. Dictation  Listen and write the word.
		Sentence building Vocabulary	➤ Identifies and writes irregular plural forms.	<ol> <li>Power Point Presentation on irregular plurals.</li> <li>Change these words from singular to plural.</li> </ol>
			Uses words in the substitution table and forms meaningful sentences.	6. Make meaningful sentences from the table.
		Self-expression	<ul> <li>Identifies and names the musical instruments.</li> </ul>	7. Listen to the sound and name and group the musical instrument.  PowerPoint Presentation on musical

			<ul> <li>Groups the musical instruments as - instruments struck with fingers, string instruments, and wind instruments.</li> </ul> Expresses verbally/ written form	instruments.  MUSIC  8. If given a chance, which art form
			his/her interest in learning the art form.	would you learn- music, dance, drawing, puppet / toy making, karate. Explain the reason in a few sentences-AAC activity.
	THE MUMBAI MUSICIANS	Loud Reading	➤ Identifies characters- Goopu- the donkey, Doopu- the dog, Furry- the cat,	1.Narrating the story using toys.
			and Cuckoo- the cock, and sequences events in the story.	Power point presentation, video – new words and meanings. Reading the text by sharing the screen.
		Reading Comprehension	<ul> <li>Reads the lesson and comprehends it.</li> <li>Responds to the textual questions.</li> </ul>	2.Comprehension questions and loud reading by the students.
		Spelling		3.Missing letters / Jumbled words.
		Phonics	➤ Writes the new words – tired, musician, peeped, delicious, ghosts, scare related to the lesson	
			to the lesson	4. Flash card of words./Jamborard Group the words under
		Grammar	Distinguishes between long and short vowel sounds and groups them.	Short "e" words, long "e" words Short "i" words, long "i" words
				5. PowerPoint presentation, video on

				genders.
		Word building  Creative Writing	<ul> <li>Understands that we can change the gender in a sentence -         <ul> <li>a) by using different word.</li> <li>(Examples: husband/wife, lord/lady, sir/madam, uncle/aunt, son/daughter)</li> <li>b) By a different ending.</li> <li>(Examples: actor/actress, lion/lioness, tiger/tigress, host/hostess</li> <li>c) By forming compound words.</li> <li>(Examples: gentleman/gentlewoman, grandfather/grandmother,</li> </ul> </li> </ul>	genders.  Write the opposite gender for each underlined word in the sentence.  6.PowerPoint presentation, video on
			understands what a compound word is and identifies, divides, and makes	Compound words.  Make new words by joining two words.
			compound words.	James now words of Johnson words
			➤ Names the animals that can be kept and home and writes about his/ her favourite animal.	7.Draw and write a paragraph on "My favourite animal". AAC activity.
<b>JANUARY</b> UNIT-9	GRANNY, GRANNY	Recitation Rhyming words	➤ Listens for information about a young girl and her grandmother. Listens to the	1. Reciting the poem using toys/ puppets
(12)	PLEASE COMB MY HAIR (POEM)		new words and sentences.	TOY INTEGRATED
	(i OLivi)	Spelling Reading Comprehension	Writes the new words – care, cushion, knees, gentle, breeze, world, nice related to the poem.	<ul><li>2. Recitation, new words, screen sharing with power point presentation.</li><li>3. Comprehension questions and loud reading by the students.</li></ul>

1	144111111	T	
	Word building	> Reads the poem and comprehends it.	4.Make new words using the letters from a given word.
	Grammar Self-expression	<ul> <li>Builds vocabulary by making new words using the letters from a given word</li> </ul>	5.PowerPoint Presentation on Pronouns Replace the names in the sentences by using – I , he, she, it, my , you
		Identifies and replaces the names of people with pronoun.	6. Writes a paragraph about the picture using the given hints - A picnic.
	Fun Time		Speak few sentences about grandparents.
		Expresses verbally/ written form about the picture	7.Make a card with thank you message for your grandparentsAAC activity.
		Honors the contributions of their grandparents	
		➤ Learns the importance of writing Thank you message and sending cards.	
THE MAGIC PORRIDGE POT	Loud Reading	<ul> <li>Identifies characters- Tara, mother and the old woman, and sequences events in the story.</li> </ul>	1.Narrating the story using puppets/ toys.  TOY
			Power point presentation, video – new words and meanings. Reading the text by sharing the screen.
	Reading Comprehension	<ul><li>Reads the lesson and comprehends it.</li><li>Responds to the textual questions.</li></ul>	Comprehension questions and loud reading by the students.

	1	T .		
		Grammar Phonics	Chooses the proper type of article- a/ an/ the, for a given nounto fill in the blanks.	3.PowerPoint Presentation on "Articles" Choose the right article to fill in the blanks.
		Word building	➤ Identifies words having short "o" and long "o" sounds.	4.Group the words under short "o" and long "o" sounds. e.g. pot, cook, soon, moon
		Speaking	➤ Identifies the letter -sound relationship and forms words that begin with the	5.Show a letter card, students will make the sound that the letter makes and make words starting with it.
		Fun time	letter.  ➤ Improves communicative efficiency.	6.Speak about the "The qualities that make a good friend."
			Understands the techniques and skills necessary for the preparation of porridge.	7.Take the help of your mother or an older person and make a video on making porridge. AAC activity.
FEBRUARY UNIT-10 (14)	STRANGE TALK (POEM)	Recitation Rhyming words	Listens for information about our animal friends.	1.Recitation of poem using toys/ puppets.  TOY
		Spelling	<ul> <li>Recites the poem with correct pronunciation, intonation, tone,thus building a phonemic awareness.</li> </ul>	Recitation, new words, rhyming words, screen sharing with power point presentation and video.
		Reading	➤ Writes the new words – instead, lack, sty, kennel, row, meantrelated to the poem.	2.Missing letters / Jumbled words.
		Comprehension Framing questions	<ul><li>Reads the poem and comprehends it.</li></ul>	3. Comprehension questions and loud reading by the students.
		4400000		4.Complete the blanks with question

			words.
		➤ Asks and answer questions.	
	Grammar	➤ Understands that What is used for object/idea/action, Where for place, When for time/ period, Whichthings/information, Who- person /people, Why-reason, How- manner/ method	5.Fill in the blanks with is, are, have., has, had.
	Vocabulary	<ul><li>Uses is, are, have , has, had in speech and writing.</li></ul>	6.Choose the correct word and complete the sentence.
	Fun Time	<ul> <li>Learns new vocabulary words, uses them correctly in a sentence, and understands their meaning in the text.</li> </ul>	7.Parents interact with the children on the special kind of feet that the water animals have. Learners are encouraged draw and to guess the name of water birds that have webbed feet AAC activity
		Expresses verbally/ written formabout the webbed feet which allows the water animals to walk through water easily and catch prey.	
THE GRASSHOPPE R AND THE ANT	Loud Reading	➤ Identifies characters- the ant and the grasshopper and sequences events in the story.	Narrates the story using toys/ puppets  TOY/ PUPPET
	Dooding		Power point presentation, video – new words and meanings. Reading the text by sharing the screen.
	Reading Comprehension	> Reads the lesson and comprehends it.	2. Comprehension questions and loud reading by the students.
	Spelling	Responds to the textual questions.	3.Missing letters / Jumbled words.
		➤ Writes the new words –hardworking,	

Word I	Building	arrived, starve, slammed, neighbour, related to the lesson.	4.Circle the words that mean the same.
Vocab	ulary	Identifies synonyms in the text.	
Pronoc	uns	Demonstrate understanding of synonyms in active learning.	9. Write the words that come to your mind when you hear summer, winter.
Creativ	ve Writing	Recalls the words about seasons.	10. Rewrite the sentences using he/she/it/ they.
	>	Uses the correct pronouns in sentences.	Draw the picture of your favourite season and write a few sentences about it AAC activity
	th	Identifies and names the seasons, eir occurrence at different times in the year and different activities performed in different seasons	

## केंद्रीय विद्यालय संगठन विभाजित पाठ्यक्रम, सत्र :2021-22 कक्षा ,पहली –विषय : हिंदी

				पत्या ,पहरा। -ायपप : ।हवा	
क्रम	माह	पाठ	मुख्य अवधारणाएँ	लक्ष्यित अधिगम परिणाम	सुझावित गतिर्वि। याँ
संख्या	कालांश/				
	जून /	विद्यालय	* अपने विद्यालय के बारे में	*छात्रों द्वारा अपनी भाषा में अपना परिचय एवं बातचीत।	१ बच्चों को विद्यालय परिवेश की जानकार देना.
	जुलाई	तत्परता	परिचय।	* विभिन्न क्रियाकलापों के माध्यम से पशुफलों रंगों आदि के , पक्षियों-	( परिस्थितियों अनुसार ) विद्यालय भ्रमण
	१५	कार्यक्रम	*अध्यापकोंव छात्रों का ,छात्रों-	विषय में जानकारी।	२बच्चों से उनका परिचय लेना व उनके परिवार
		)SRP(	परस्पर परिचय।	* अक्षरों के वर्गीकरणके माध्यम (बनावट में व उच्चारण में भिन्नता)	नापसंद पर बातचीत-उनकी पसंद।
		,0111	* विभिन्न क्रियाकलापों के	से वर्णों की पहचान व अंतर कर पाना।	३ऑडियो आदि के माध्यम से आनंदमय वातावर
			माध्यम से छात्रों को स्कूल	· · · · · · · · · · · · · · · · · · ·	कविताओं और बाल गीतो का कक्षा में पाउ व 3
			वातावरण में सहज महसूस	* मात्राओं की पहचान ।	४नै .तिक मूल्यों से सम्बंधित कहानियों (राध्याप
			करवाना व स्कूल के प्रति रूचि		४न .तिक मूल्पा स सम्बाधत कहानिया ( पाठ्याप
					अनुशासन व अन्य नैतिक मूल्य पर चर्चा- रारा ब
			बढ़ाना।		५फ़्लैश कार्ड्स द्वारा हिंदी वर्णमाला एवं ध नियों
			*विभिन्न क्रियाकलापों के		पहचान।
			माध्यम से वर्णों व मात्राओं की		६) कोलाज़ वर्क .Fruits and vegetab es)पिं
			पहचान ।		Animals )चित्र , पक्षियों के मुखौटे-पशु बीं, वेरि
					) बनाना व रंग भरनाFamily tree etc. ।, अप
			* विभिन्न क्रियाकलापों द्वारा		लोंगो के हाथों की छाप लेना )HandPri it (, पे
			परिवार - पशु , फल व सब्जियों,		
			रंगों आदि के बारे में , पक्षियों		IFinger puppet / Ice cream Sticl pup
			बताना एवं करके सीखने का		परिवार एवं छोटे परिवार के बारे में बतान व उन
			अनुभव प्रदान करना।		
			*नैतिक मूल्यों का विकास।		
			नारायर मूर्टया यम वियमरा ।		

गस्त झूला	*कविता वाचन	*वर्णमाला के अक्षरों की आकृति व ध्वनि को पहचानना।	१व वीडियो के माध्यम से स्क्रीन साँझा क
287/	*हिंदी वर्णमाला के विभिन्न वर्णों व उनसे सम्बंधित शब्दों की पहचान । *ऊ की मात्रा के शब्द *पारस्परिक मूल्यों का विकास ।	* झूले के सम्बन्ध में अपने अनुभव साँझा करना। * अपने बड़ों से सावन के झूले से सम्बंधित अन्य गीत व कविता का अन्नंद लेना। * झूले के लिए इस्तेमाल होने वाली विभिन्न चीजों पर अपनी राय व प्रतिक्रिया व्यक्त करना।	वाचन ऊ की मात्रा के शब्दों का उच्चारण व २ अक्षरों का उनसे सम्बंधित शब्दों से मिला ३ अपनी पसंद के झूले का चित्र बनाकर रंग ४पार्क का चित्र देखकर उसमे होने वाली ग लगाना। ५किन चीजों -घर में झूलने के लिए किन . व बोलने के अवसर प्रदान करना। अपने घर के बड़ों से उनके समय में खे ने झूले से सम्बंधित गीतों पर बातचीत क
आम की कहानी	*चित्र वर्णन *कहानी वाचन *फलों के नाम व उनके रंग की जानकारी *कलात्मक एकीकृत क्रियाकलाप द्वारा कलात्मक विकास।	*पाठ्य पुस्तक में दिए गए चित्र के सूक्षम व प्रत्यक्ष पहलुओं का बारीकी से अवलोकन । *चित्र में क्रमानुसार घटनाओं और पात्रों को एक संदर्भ या कहानी के रूप में देखकर सराहना। *सीखे हुये ज्ञान का सन्दर्भ अनुसार प्रयोग।	१चित्र देखकर उसमे दी हुई चीजों व पात्रों क आधार पर अनुमान लगाना। २क्रमानुसार दिए गए चित्रों के आधार पर क ३ विभिन्न फलों व उनके वृक्षों पर आधिरत प ४ पगड़ी आदि के चित्र बनाकर उनके नार ५) चिकनी मिट्टी.CLAY से अपनी पसंद के
			घर में या अन्य पुस्तकों में दिए गए चित्रं साथ चर्चा। - AACActivity.
			अपने बड़ों से पूछना की क्या उन्होंने क
			तोड़ा है व किसकी मदद से और उस पर क्या प्रतिक्रिया रही।
			अपने बड़ों की मदद से एक पौधा लगा। करना। -AACActivity
आम की टोकरी	*कविता कंठस्थ करना * कविता में प्रयोग हुये हिंदी	*कविता में शब्दों वाक्यों को देखकर और उनकी ध्वनियों को / समझकर उनकी पहचान करते हैं ,सुनकर।	१वीडियो के माध्यम से स्क्रीन साँझा करते हु वाचन, सुनना।
	वर्णमाला के वर्णों व *ओ की और ई की मात्रा प्रयुक्त शब्दों की पहचान।	* भाषा में निहित शब्दों के साथ खेलने का आनंद लेते हैं , जैसे आम , ठूसना ,पूछना ,चूसना / नाम , दाम। * अलग अलग चीजों का अपने अनुभव के आधार पर अभिनय-।	ओ व ई की मात्रा के शब्दों का उच्चारण व २तुक वाले शब्दों का. उच्चारण व लेखन ३ आम की टोकरी का आम सहित चित्रांवन
		। * अलग अलग चाजा का अपन अनमव के आधार पर आमनयन	1.3 AIH WI CIWAI WI AIH AIRU 19319-
	आम की	पहचान ।  *ऊ की मात्रा के शब्द  *पारस्परिक मूल्यों का विकास ।  अाम की कहानी  *कहानी वाचन  *फलों के नाम व उनके रंग की जानकारी  *कलात्मक एकीकृत क्रियाकलाप द्वारा कलात्मक विकास ।  अस की टोकरी  *कविता कंठस्थ करना  * कविता में प्रयोग हुये हिंदी वर्णमाला के वर्णों व  *ओ की और ई की मात्रा	पहंचान।  *उ की मात्रा के शब्द *पारस्परिक मूल्यों का विकास ।  *अप को लिए इस्तेमाल होने वाली विभिन्न चीजों पर अपनी राय व प्रतिक्रिया व्यक्त करना।  *खले के लिए इस्तेमाल होने वाली विभिन्न चीजों पर अपनी राय व प्रतिक्रिया व्यक्त करना।  *चहानी वाचन *फलों के नाम व उनके रंग की जानकारी *कलात्मक एकीकृत क्रियाकलाप द्वारा कलात्मक विकास।  *सीखे हुये ज्ञान का सन्दर्भ अनुसार प्रयोग।  *सीखे हुये ज्ञान का सन्दर्भ अनुसार प्रयोग।  *कविता में प्रयोग हुये हिंदी वर्णमाला के वर्णों व *ओ की और ई की मात्रा  *कविता में प्रयोग हुये हिंदी वर्णमाला के वर्णों व *ओ की और ई की मात्रा

			विकास ।		*अलग चीजों को बेचने या अन्य व्यवस	
					आदि का अभिनय व संवाद I -AACA	tiv
8.		पत्ते ही पत्ते	* एक से दस तक हिंदी में गिनती। * पत्तों के आकार रंग/ बनावट / रचना /। *ए व ऐ की मात्रा वाले शब्द। * कलात्मक विकास * यातायात के विभिन्न साधनों व उनके पहियों की संख्या की जानकारी। *एक अनेक - *प्राकृतिक मूल्यों का विकास।	* अपनी अथवा स्कूल की भाषा का इस्तेमाल करते हुए बातचीत करते हैं कहानी सुनकर जानकारी के लिए प्रश्न पूछते हैं व निजी अनुभवों को , साझा करते हैं। *अलगअलग पत्तों का समानता व विभिन्नता के आधार पर - वर्गीकरण। जैसे मुलायम छोटे आदि/लम्बे/खुरदरे /। *अपने घर स्कू,ल,आसपास के लोगो द्वारा प्रयोग किये जाने वाहनों के नाम।	१पाठ पढ़कर पाठ में प्रयुक्त शब्दों का चि व लेखन। २बिस्कुट आदि के / चम्मच/ स्ट्रॉ -घर में माध्यम से गिनती सीखना व लिखना।) ES ३ /रंग/विभिन्न आकार .के पत्तों को पीटी दिखाकर उनमे अंतर पहचान। ४तरह के पत्ते चिपकाकर पशुओं की आवृ डिज़ाइन बनाना। ५खिलौनो के माध्यम से यातायात के साध महत्व। ६ अनेक -एक .	3प 9 PL द्वार है ति
					*आजकल स्कूल न जाने के कारण )क जानना <b>। -AACActivity</b> *पत्ते का पटाखा	रो
ų	सितम्बर १०१२/	पकौड़ी	*कविता वाचन ।  *तुक वाले शब्द ।  *इऐ की मात्रा , ए,ऊ, उ ,ई , वाले शब्द।  * स्वस्थ / पोषक भोजन का	*कविता सुनना व उसमे प्रयुक्त शब्दों वाक्यों को समझकर अपनी , प्रतिक्रिया देना। *अपनी पसंद की खाने की चीज़ का चित्र द्वारा प्रदर्शन व उसका नाम लिखना।	१ वीडियो द्वारा काव्य पठन / टी.पी.पी.। २ फ़्लैश कार्ड के माध्यम से तुक वाले शब् ३कविता . में आए विभिन्न मात्रा वाले शब्द ४ अपनी पसंद व नापसंद की चीज़ों के चि ४ पाठ से सम्बन्धित बहुविकल्पी प्रश्न .।	क
			महत्व।		) कठपुतली शो *PuppetShowके म स्वस्थ भोजन के बारे में व कोरोना से ब बताना। — AACActivity	ड इ.स. १९

ā	छुक-	*कविता वाचन	*छात्र छुकछुक गाड़ी कविता को सुनकर उसकी भाषा समझ पाएँगे -	१. पी.पी.टी व विडियो के माध्यम से स्व्र
	छुक गाड़ी	* वर्णों की पहचान व लेखन	और कविता का वाचन कर पाएँगे  *चित्रों के माध्यम से रेलयात्रा के दौरान आने वाले दृश्य व स्थानों का	वाचन
		*रंगों की पहचान *चित्र वर्णन	ज्ञान   * यातायात के अन्य साधनों का ज्ञान प्राप्त करेंगे   * अलग अलग वाहनों को उनकी आवाजों से पहचानना । *छात्र घ , इ , थ , च , ज, ओ आदि अक्षरों को दोहराएँगे तथा वर्तनी की शुद्धता सहित सही सही लिखना सीखेंगे । -	२ .अध्यापिकारेलगाड़ीकेसफरमेंआनेवालेखेतआदिसेअवगतकराएगी। ३.अपनेपरिवारकेसदस्योंसेछात्र यातायात जानकारी प्राप्त करेंगे। ४.अध्यापिकारंगों की जानकारीदेना। ५.छात्रों रेल गाड़ी को पहचानकर रेल गाड़ भरेंगे। ६. जल, थल व वायु यातायात के साधनों वे कापी में चिपकाएंगे।
				* स्कूल में आकर पढ़ना और घर पर दौरान ) दोनों प्रकार के अनुभवों पर लिए क्यों ज़रुरी है – बच्चों से पूछना
<b>(</b> 9	रसोईघर	*कविता वाचन *कविता का अभिनय * वर्णों की पहचान	कविता.*वाचन  *छात्रों में कविता के भाव कोसमझने की योग्यता का विकास   * रसोईघर की चीज़ों से परिचित होना   *ज और ज़ का सही उच्चारण	१.पी.पी.टी व विडियो के माध्यम से स्क्र के साथ कविता का सस्वर वाचन   २.पी.पी.टी के माध्यम से कविता में आ सेकना, तलना आदि का चित्र दिखाना जाकर देखना
		*रसोईघर से परिचय		३. ज और ज़ के दो- दो शब्द लिखना ४ कैंची ओर चाकू से काटने वाली चीज़ों व ५रसोईघर में प्रयोग होने वाली चीजों वे
				६. चिकनी मिट्टी ( clay) से विभिन्न बर्त * अपने रसोईघर में जाकर उपलब्ध
८. अक्टूब	र चूहों !	*कविता वाचन।	* कविता का अभिनय के साथ आनंद लेना l	दादी / माँ से लेना।- AACactivity १. किताब कोस्क्रीन पर शेयरकरके अ

	<b>۷</b> ۹/	म्याऊँ सो रही है ।	*कविता का अभिनय  * वर्णों की पहचान / लेखन  *द, उ, ल से शब्द सीखना    *विभिन्न जानवरों के बारे में जानकारी।  *अभिन्यात्मककलाकाविकास	*जानवरों का अभिनय करना   * सरल तरीके से जानवरों के चित्र बनाना   * द, उ, ल से शब्द लिखना   * घर के आस पास रहनेवाले जानवरों के सूची बनाना-	कावाचन   २. कविता का उचित लय व हाव -भाव ३. जानवरों का अभिनय करना व उनव ४. अपने परिवार के सदस्यों से चूहा अ कविता सुनना   ५. 3 अंक या / रुमाल से चूहे का चित्र ६ कवितामें आएविभिन्नमात्रावाले शब् .दों व ७ तुक वाले शब्दों का लेखन .! *घर के बड़ों की मदद से जानवरों व बनाना और जानवरों का अभिनय व	गे उ र वि बना गउच्
9		बंदर और गिलहरी I	* कहानी पठन   * कहानी पर  अपनेविचारव्यक्तकरना    *उछल- कूद करने वाले तथा न करने वाले जानवरों के नाम ।  *कलात्मकविकास	*छात्रभाषाकोसुनकरसमझनेमेंसक्षमहोंगेएवंअपनेविचारव्यक्तकरपाएंगे   * विभिन्न प्रकार के जानवर,केनामजाननेमेंसक्षमहोंगे   *नएशब्दोंकोसुनकरबोलनाएवंनएशब्दों/वाक्योंकोबोलकरबतापायेंगे  *छात्र लिखितसामग्रीकोध्वनियोंएवंमात्राओंकीशुद्धताकेसाथपढनेमेंसक्षमहोंगे   तथाशब्दोंकाशुद्धउच्चारणकरपाएंगे	१. वीडियोद्वाराविभिन्नप्रकारकेजानवरोंकीजाकी कहानी सुनवाना   २पीपी.टी / चित्र / मॉडलदिखाकर जान लम्बीएवंछोटीपूँछवालेजानवर, उछल-कूदकरनेवालेजानवर, पेड़पररहनेवालेपशु ३ कठिनशब्दोंकाशुद्धउच्चारण और लेख ४ एकीमात्रावालेशब्दों .का वीडियो द्वाराअ ५ बहुविकल्पी प्रश्न उत्तर .। पाठ्य पुस्तक के अतिरिक्त अन्य पुस्तव चित्र दिखाकर अपने शब्दों में कहानी AACactivity	ारों व गक्षी । । । यास
१०	नवम्बर १०१/२	पगड़ी	*सस्वर कविता वाचन *स्वछता का महत्त्व समझना। *तुक वाले शब्द	*कविता सुनना व उसमे प्रयुक्तशब्दों का वाक्य के संदर्भ में अर्थ जानना । *दैनिक स्वच्छता का महत्त्व जानेंगे   *पगड़ी ओर टोपी में अंतर समझना ।	१ .पी टी.पी./ विडियो द्वारा काव्य पठन   २ फ्लैश कार्ड के माध्यम से तुक वाले शब ३-रंग .बिरंगी पगड़ी के चित्र एकट्ठा करना चिपकाना। ४ .कागज, बर्तन,कपड़े आदि चीजों को स ५अपने घर के बड़ों की सहायता से पगड़ी व पगड़ी व टोपी में अंतर समझना।	ं बत और फ व

	1	1				
					साफ़*-सफ़ाईऔरस्वच्छतासेरहनेकेतर से बातचीतकरना I -AACActivity	
११		पतंग	*कविता वाचन *अनुस्वार वाले शब्द *तुकात्मक शब्द *कलात्मक विकास	* कविता सुनकर उसके बारे में बातचीत करना प्रश्न ,अपनी राय देना , पूछना व अपने निजी अनुभव साँझा करना। * कविता में शब्दों , वाक्यों को देखकर उनकी ध्वनियों को सुनकर/ समझकर उनकी पहचान करना। *पतंग बनाना व आसमान में उड़ने वाली चीज़ों के नाम बताना।	<ul> <li>१.वीडियो के माध्यम से स्क्रीन शेयर करवे सस्वर वाचन ।</li> <li>२.अनुस्वार वाले शब्दों का उच्चारण व लेख ३.तुक वाले शब्दों का चयन व लेखन ४.रंगीन कागज़ से पतंग बनाना ।</li> <li>५.आसमान में उड़ने वाली चीज़ों के चित्र व लेखों एर पतंग उड़ाने के अपने अ — पतंग से जुड़ी अन्य कोई कविता या ग्रां के विता या ग्रां से जुड़ी अन्य कोई कविता या ग्रां के लेखा था ग्रां से जुड़ी अन्य कोई कविता या ग्रां के लेखा था ग्रां से जुड़ी अन्य कोई कविता या ग्रां के लेखा था ग्रां से जुड़ी अन्य कोई कविता या ग्रां के लेखा था ग्रां से जुड़ी अन्य कोई कविता या ग्रां के लेखा था ग्रां से जुड़ी अन्य कोई कविता या ग्रां के लेखा था ग्रां से जुड़ी अन्य कोई कविता या ग्रां के लेखा था ग्रां से जुड़ी अन्य कोई कविता या ग्रां के लेखा था ग्रां से जुड़ी अन्य कोई कविता या ग्रां के लेखा था ग्रां से जुड़ी अन्य कोई का लेखा था ग्रां से प्रां से जुड़ी अन्य कोई का लेखा था ग्रां से प्रां से जुड़ी अन्य कोई का लेखा था ग्रां से प्रां से जुड़ी अन्य कोई का लेखा था ग्रां से प्रां से जुड़ी अन्य कोई का लेखा था ग्रां से जुड़ी अन्य को ही कि लेखा था ग्रां से प्रां से प्रां से से जुड़ी अन्य को लेखा था ग्रां से प्रां से प्रां से से प्रां से से प्रां से से प्रां से से से प्रां से से</li></ul>	रान वनाव <b>स</b> मुभ
१२		गेंद और बल्ला	*कहानी पठन *कहानी का अपनी भाषा में वाचन । *खेलों के महत्व पर चर्चा । *घर के अंदर व बाहर खेले जाने वाले खेल । *विलोम शब्द	*हिंदी वर्णमाला के अक्षरों की आकृति व ध्विन को पहचानकर कहानी पठन। *अपने अनुभव एवं अनुमान के आधार पर कहानी आगे बढ़ाना। *चित्र देखकर खेलों का अनुमान व उनपर चर्चा। *विभिन्न खेलों के लिए आवश्यक सामग्री की जानकारी। जैसे – क्रिकेट – गेंद बल्ला,	१.कहानी पठन व अपने शब्दों में वाचन। २.पीटी या फ़्लैश कार्ड्स के माध्यम से घर जाने वाले खेलों के बारे में पूछना व सूचि ३.पाठ में आये विलोम शब्द लिखना। जैसे उदास ४जिन खेलों में एक चीज़ को दूसरी से मार्विखना। व्यक्तिगत व सामूहिक खेलों पर चर्चा करोना के कारण खेले जाने वाले खेले खेलों के महत्व पर चर्चा*।—AACAct	के .   नव   – प   जा
१३		बंदर गया खेत में भाग	*कविता पठन व वाचन *तुकात्मक शब्द *टोपी व पगड़ी के चित्र बनाना । *अभिनयात्मक कला का विकास	*कविता को सुनकर अपनी बात कहना व अपने निजी अनुभव साँझा करना। *भाषा में निहित ध्वनियों और शब्दों के साथ खेलने का आनंद लेते हैं। जैसे – चट्टर बद्दर आदि, खद्दर, मट्टर,।	१.वीडियो के माध्यम से कविता सुनना २.विभिन्न पशुओं के मुखौटे बनाकर उनक ३ संयुक्ताक्षर वाले शब्दों का उच्चारण व ४.तुक वाले शब्दों का चयन एवं लेखन। शाकाहारी व मांसाहारी जानवरों पर न *पौष्टिक भोजन के नाम लिखना एवं उ AACActivity	्वं व अ तेख चेच चे
१४	दिसंबर ८९/	एक बुढ़िया	*कविता वाचन *वरली शैली में चित्र बनाना *नाम वाले व काम वाले शब्द *विलोम शब्द	*कविता में दिए चित्रों से होने वाली गतिविधियों व घटनाओं का अनुमान लगाना व अपनी राय प्रकट करना । *चित्र में घट रही घटनाओं और पात्रों को एक कहानी के सूत्र में देखना । *घर में कौन सदस्य क्या क्या-	१.वीडियो के माध्यम से कविता सुनना एवं २.कविता में आए नाम वाले व काम वाले ३ ३.विलोम शब्द को फ़्लैश कार्ड्स के माध्य ४ घटनाओं का क्रमानुसार लेखन .l	ब्द

		करते हैं पर चर्चा । *अपने घर के बुजुर्गों के बारे में बातचीत ।	*घर के बड़े बुजर्गों द्वारा दिन भर की जाने पर चर्चा । *वरली शैली में अपनी पसंद से कोई चित्र AACActivity.
१५ मैं भी	*कहानी पठन *अनेक शब्दों के लिए एक शब्द *अभिनयात्मक कला का विकास *वैज्ञानिक मूल्यों का विकास	*चित्र देखकर अलग अलग घटित हो रही घटनाओं को समझते हैं। *प्रिंट सामग्री को ध्वनि एवं मात्राओं की शुद्धता के साथ पढ़ते हैं। *डूबने व तैरने वाली चीजों के विषय में परीक्षण प्रयोग द्वारा जानना /।	१.ध्विन एवं मात्राओं की शुद्धता के साथ क २.पीटी या फ़्लैश कार्ड्स के माध्यम से पश् ओं नामों की जानकारी साँझा करना। ३.अनेक शब्दों के लिए एक शब्द । ४ डूबने व तैरने वाली चीजों की सूचि बनागा. *अपना या अपने परिवार के किसी सदस्य वाला नाम है तो बताना। प्रयोग द्वारा डूबने व तैरने वाली चीज़ों का
१६ लालू और पीर	*कहानी पठन *कठिन शब्द *रंगों के नाम एवं पहचान *विभिन्न स्वाद वाली जैसे खट्टातीखा आदि , कड़वा, मीठा, चीज़ों के नाम जानना।	*कहानी सुनकर कहानी के पात्रों पर अपनी राय व्यक्त करना। *चित्र द्वारा रंगों के नाम दर्शाना॥ *पाठ में प्रयुक्त शब्दों के माध्यम से वाक्य निर्माण करना	१ अभिनय के साथ कहानी वाचन । २.विभिन्न रंगों के कागज काटकर पुस्तिक में आकार बनाकर उनमे अलग अलग रंग भ रन ३.विभिन्न स्वाद वाली च्रीजों की सूचि बनान । ४ उत्तर-कहानी से सम्बंधित लघु प्रश्न । *बच्चों को रंग बताकर उस रंग की चीउ घ खेल खिलाना । *विभिन्न चीज़ों को चखकर उनका स्वा वे वर्गीकरण करना । - AACActivities

१७	जनवरी १०१/२	चकई के चक्दुम	*कविता वाचन *तुकात्मक शब्द *चित्र पठन *कलात्मक विकास	*कविता में वरली शैली में दिए गए चित्र में होने वाली गतिविधियों का अनुमान लगाना। *भाषा में निहित ध्वनियों एवं शब्दों के साथ खेलने का आनंद लेना। *यातायात के साधनों की जानकारी।	१.वीडियो के माध्यम कविता सुनना एवं २.कविता की पंक्तियाँ पूरी करना । ३.तुक वाले शब्दों का उच्चारण एवं लेखन ४.कागज़ की नाव बनवाना । ५ यातायात के साधनों के.चित्र बनाना । *अपने घर के बड़ों की सहायता से चित्र कहानी प्रस्तुत करना एवं अभिनय कर	ं के
१९		चार चने	*कविता का सस्वर वाचन *हिन्दी में गिनती बोलना व लिख पाना   *तुक वाले शब्दों का ज्ञान   *जानवरों की बोली जानना *पैसे का मूल्य समझना   *अभिनयात्मक कला का विकास	*उचित लय के साथ कविता का सस्वर पाठ   *ज और .ज वाले शब्द लिखना और सही उच्चारण करना   *चने खाने वाले जानवरों के नाम लिखना, उनके चित्र चिपकाना   *अभिनय के माध्यम से क्रिया शब्द की जानकारी   *अनाज और दाल का अंतर पहचानना	१ स्क्रीन साझा करेते हुए कविता को सुनन् २ कुछ जानवरों .की आवाजें सुनकर उनव् ३ हिन्दी में गिनती सीखकर .बोलना I ४ घोडा .,तोता और चूहा के चित्र बना कर ५ ज शब्दों का उच्चारण सीखना. फ्लैश व ६ चने खाने वाले जानवरों के नाम बताना अपने रसोईघर से )परिवार के सदस्यों अनाज,चने व दालें लाकर दिखाना व द AAC-activity(	ा अ रंग रंग र्ड गौर <mark>ही र</mark>
२०		भगदड़	*कविता का स्वस्वर वाचन *सयुंक्ताक्षर शब्दों का ज्ञान *मधुबनी कला का ज्ञान   *कविता में आए जानवरों के बारे में चर्चा   *भगदड़ का अर्थ समझना	* कविता सुनकर उसके बारे में बातचीत करना प्रश्न ,अपनी राय देना , पूछना व अपने निजी अनुभव साँझा करना  *मधुबनीशैली में कुछआसान चित्र बनाना   *पालतू जानवरों के चित्र देखकर नाम बता पाना   *सयुंक्ताक्षर शब्द लिखना   * लिंग पहचान   *मिलान करना – किसने क्या , किया	१ . स्क्रीन शेयर करके कविता को सुनना व २ .सयुंक्ताक्षरवाले शब्दों का उच्चारण व व ३कविता में आ .ए जानवरों के बारे में चर्च चिपकाना   ४– स्त्तीलिंग . पुल्लिंग शब्द लिखना (बुद् ५ .कविता में आएशब्द केआधारपरतुकांतश् मधुबनी ) शैली में कुछ आसान चित्र you माध्यम से देखकर बनाना और आनंद लेन	, वित , उ मा - ब्द <sup>;</sup> tuk

				-		
२१	फरवरी १०१२/	हलीम चला चाँद पर	*कहानी पठन *कहानी का अपनी भाषा में वाचन । *धरतीऔरआसमानपर दिखाई देने वाली चीज़ों में अंतर । *आसमान में दिखाई देने वाली चीज़ों की जानकारी । *नए शब्द * यातायातकेसाधनों की जानकारी ।	*कहानी सुनना , समझना और पढ़ना   *आसमानमें नज़रआनेवालीचीजोंके नाम । *कारखानेमेंबनाएजानेवालेचीजों केकुछ नाम बोलना   *सूरज और चाँद से संबधित जानकारी  *किन किन -चीज़ों से डरते हैं ?- चर्चा	१ .कहानी पठन व अपने शब्दों में वाचन २ रॉकेट ., सूरज, चाँद और तारे के चित्र ब ३ कारखाने में बनी चीजों के नाम लिखते हैं ४धरती और /टी के माध्यम से सूरज और आसमान में अंतर समझना  ५ आसमान में उड़ने वाली चीज़ों के चित्र व ६- चाँद के बढ़ते .घटते रूप के चित्रबनान )चित्र बनानेमें बच्चे आनंदलेतेहैं ।उनसेसे विभिन्नसमयपरकराएं। सूरज और चाँद के बारे में अधिक जान activity)	   चाँद     नाक   [
88		हाथी चल्लम चल्लम	*सस्वर कविता वाचन  *सयुंक्ताक्षर ज्ञान * कठिन शब्द *हाथी के अलग अलग अंगो के नाम जानना	*कविता का अभिनय के साथ आनंद लेना। *हाथी का चित्र बनाकर उसके बारे में लिखना। *किन – किन जानवरों की सवारीकरतेहै ? जानकारी हासिल करनावअपने अनुभव साँझा करना। *सयुंक्ताक्षर शब्द सीखना।	१ .किताब कोस्क्रीन पर शेयरकरकेअभिन कावाचन  २ .कठिन शब्दों का सही उच्चारण करना चल्लम चल्लम -, हल्लम – हल्लम , फट्टर ए ३हाथी के बारे में कुछ वाक्य बोल .ना   ४टी द्वारा विभिन्न सवारी करने वाले जानवरों और बातचीत करना  ५ हाथी .से सम्बंधित कुछ बाल गीत सुना-न हाथी का )मुखौटा पहनकर हाथी के व - गीत सीखना-बाल / AAC activity	जैसे— फट्टर -   के चि     स्रोरं में

	•					
२३		सात पूंछ का चूहा	*कहानी पठन *कठिन शब्द *उल्टी गिनती *मद्दगारों के बारे में जानकारी *चंद्रबिन्दु वाले शब्द	*कहानी को ध्यान से सुनना और वर्णन करना   *उल्टी गिनती बोल पाना   *नटखट चूहे की शरारतों को अपनी भाषा में बताना   *कठिन शब्दों का सही उच्चारण सीखना   *प्रश्नों के उत्तर देना	१.उचित हावभाव एवं अभिनय के माध्यम शब्दों में सुनाना। २ .कहानी पढ़ कर समझते हुए उल्टी गिन ३हमारे कुछ मददगारों के नाम और उनवे ४ . चूहे का चित्र बनाकर उसपर ५ वाक्य ५ . कहानी से चंद्रबिंदु वाले शब्द छाँट क परिवार) के सदस्यों से करोना के सम वालों के बारे में जानकारी लेना और च activity(	ती बोव काम लिखन लिख लिख
28	मार्च	पुनरावृति				

## केन्द्रीय विद्यालय संगठन पाठ्यक्रम विभाजन (सत्र 2021-22) कक्षाः दूसरी विषयः हिन्दी

	TTT= /			अधिगम परिणाम	सुझावित गतिविधियाँ
क्र.	माह/	पाठ	मुख्य बिन्दु	जायगम पारणाम	सुभाषतं गातापायपा
सं	कालां				
	श				
1	अप्रैल	ऊँट चला	कविता गायन	1. कविता सुनकर समझते हुए प्रतिक्रिया करते	1. कविता गायन, नए शब्द, तुक वाले शब्द
	कालांश		नए शब्द-अर्थ	है।	पी.पी.टी एवं वीडियो द्वारा।
	6		तुक वाले शब्द	2. कविता का हाव-भाव तथा लय के साथ गायन	2. ऊँट के बार में जानकारी चित्र द्वारा
			ऊँट और रेगिस्तान	करते है।	(पी.पी.टी) एवं पाँच वाक्य लिखना।
			चीजों की तुलना	3. ऊँट और रेगिस्तान के बारे में एक दूसरों के	3. चीजों की तुलना क्रियाकलाप द्वारा।
			'ब' से शब्द	साथ वार्तालाप करते है।	4. बोझ ढोने वाले जानवरों के नाम पीं.पी.टी
			बोझ ढोने वाले जानवरों के नाम	4. काव्य रचना / नए शब्दों को ध्यानपूर्वक	द्वारा
				ध्वनियों एवं मात्राओं कई शुद्धता के साथ पढ़ते	AAC: 'ब' अक्षर से शब्द पाठ से ढूंढो और
				है।	अन्य शब्द बताओ
				5. वर्तनी की शुद्धता के साथ जानवरों के नाम	
				लिखते है।	
2	अप्रैल	भालू ने खेली	पाठ बोधन	1. एक दूसरों के साथ वार्तालाप करते है।	1. पी.पी.टी द्वारानएशब्द अर्थ और
	कालांश	फुटबॉल	नए् शब्द-अर्थ	2. ध्वनियों एवं मात्राओं कई शुद्धता के साथ	PDFsharing/वीडियो द्वारा पाठ का पठन
	7		प्रश्नोत्तर	पढ़ते है।	2. विद्यार्थियों द्वारा पढ़ना एवं प्रश्नोत्तर
			गेंद्र से खेले जाने वाले खेल	3. गेंद से खेले जाने वाले खेल की सूची बनाते हैं	3. गेंद से खेले जाने वाले खेल की जानकारी
			सर्दी का मौसम (ठंड से बचाव	4. जंगली जानवरों के नाम बताते हैं।	पी.पी.टी/ वीडियो द्वारा
			के उपाय)	5. सूर्दी के मौसम् के बारे में एक दूसरों के साथ	4. ठंड से बचाव के उपाय बातचीत
			जंगली जानवरों के नाम	वार्तालाप करते है।	<b>AAC</b> : पाँच जंगली जानवरों के चित्र चिपकाकर
		U U			नाम लिखो
3	जून .	म्याऊँ - म्याऊँ	कविता गायन	1. कविता को हाव भाव तथा आरोह अवरोह के	1. कविता गायन, नए शब्द, तुक वाले शब्द
	कालांश		नए शब्द-अर्थ	साथ बोलते हैं	पी.पी.टी एवं वीडियो द्वारा
	5		वाक्य बनाओ	2. कवितामेंनिहित तुक् वाले शब्द बताते हैं।	2. विद्यार्थियों द्वारा कविता पाठ एवं चर्चा
			नुकीली चीजों के नाम एवं चित्र	3. आस् पास पाए जाने वाले पालतू जानवरों को	3. दिए शब्द से वाक्य बनाओ
				पहचानते है	AAC:नुकीली चीजों के नाम एवं चित्र बनाना
4	जनार्व	अधिक बलवान	पाठ बोधन	1 करानीको गाउका साके के बारे में	   1. पी.पी.टी द्वारा नए शब्द अर्थ और
4	जुलाई	जायक बतवान	। पाठ षायग	1. कहानीको सुनकर उसके के बारे में	ા. પા.પા.ં દ્વારા નેલે સાજે એવે એક

	कालांश 7	कौन	नए शब्द-अर्थ प्रश्नोत्तर शब्दों बनाओ समान अर्थ वाले शब्द गर्मी से बचाव के उपाय	बातचीतकरते हैं और अपनी प्रतिक्रिया व्यक्त करते हैं। 2. कहानी को अपने शब्दों में सुनाते है  3. पाठ / नए शब्दों को ध्यानपूर्वक ध्वनियों एवं मात्राओं कई शुद्धता के साथ पढ़ते है। 4. गर्मी के मौसम के बारे में अनभुवों कोसाझा करते हैं।	PDFsharing वीडियो द्वारा पाठ का पठन   2. विद्यार्थियों द्वारा पढ़ना एवं प्रश्नोत्तर  3. विद्यार्थियों द्वारा पाठ का नाटकीकरण  4. समान अर्थ वाले शब्द   5. गर्मी से बचाव के उपाय बातचीत   AAC: शब्दों का खेल – शब्द मे आए अक्षर से शब्द बनाओ  जैसे – 'कमलककड़ी ' आदि
5	जुलाई कालांश 6	दोस्त की मदद	कहानी का वर्णन व नैतिक शिक्षा । दोस्त विषय पर कविता कहानी / । अपने शब्दों में कहानी का वर्णन । जल तथा थल पर रहने वाले जीव जन्तु   मुलायमऔर कड़ी चीजोंकीजानकारी।	1 .बच्चों द्वारा स्वरचित या कहीं से पढ़ी गई या सुनी गईकविता / कहानी की प्रस्तुति। 2. चित्र द्वारा कहानी निर्माण   3 कौन सी चीजें पानी में डालने पर मुलायम हो जाएंगी और कौन सी चीजों पर कोई असर नहीं होगा। 4 .िकताब लघु नैतिक शिक्षा पर आधारित / कहानियों कि किताब को पढने का प्रयास	1. जल तथा थल पर रहने वाले जीव जन्तुओ के बारे में चर्चा करना। 2. चित्र दिखाकर कहानी सुनाना। 3. पशु, पिक्षयों से संबंधित कहानी दिखाना। 4. एक – अनेक अभ्यास। 5. कौन सी चीजें पानी में डालने पर मुलायम हो जाएंगी और कौन सी चीजों नहीं। 4. पानी और जमीन पर रहने वाले जीव-जन्तुओ के चित्र चिपकाना। AAC:अपने दोस्तों केनाम लिखेंऔरउनकेनामों केआगे लिखें कि वेउनकेसाथ क्या काम करना पसंद करेंगें?
6	अगस्त कालांश 10	बहुत हुआ काले मेघा पानी दे, सावन का गीत	उचित लय तथा भाव पूर्ण ढंग से कविता पठन करना। विभिन्न ऋतुओंकी जानकारी जल चक्र की प्रकिया की जानकरी। वर्षा ऋतु में मनाये जाने वाले त्योंहारों की जानकारी	1. कविता को उचित ताल और हाव- भाव के साथ पढ़ना  2. वर्षा ऋतुओं में पहने जाने वाले कपड़ों के चित्र बनाना व उनके नाम लिखना   3. यू-ट्यूब पर जल चक्र दिखाना व चर्चा करना   4. कैलेंडर देख कर वर्षा ऋतु में मनाये जाने वाले त्योंहारों के नाम बताना	1. बारिश का चित्र बनाकर रंग भरना  2.कैलेंडर देख कर विभिन्न माह में मनाये जाने वाले त्योंहारों के नामों की सूची बनाना  3. विभिन्न ऋतुओं में पहने जाने वाले कपड़ों के चित्र बनाना व उनके नाम लिखना    AAC: ऋतुओं का पोस्टर बनाना
7	सितंबर कालांश 8	मेरी किताब	पढने का अभ्यास का महत्व समझेंगे किताबो के प्रति उत्सुकता 'एक शब्द'	1. सही उच्चारण के साथ पढ़ना। 2. बच्चों में पढ़ने की रूचि बढ़ाना। 3. नाप -तोल के बारे में जानकारी जैसे :फीता, मीटर, वजन आदि 4. 'अनेक के लिए एक शब्द' का ज्ञान।	1 बच्चों को पुस्तकालय दिखाना (यु-ट्यूब /PPT/फ़्लैशकार्ड के द्वारा)     2. बच्चे अपनी मन पसंद किताबो के नाम लिखेंगे ।     3. लम्बाई व वजन के नाप-तोल का वीडियो ।     4. बताइए उस स्थान को क्या कहते हैं #-

					जहाँ खाना पकाया जाता है
					जहाँ खाना पकाया जाता है
					जहाँ पुस्तकें रखी एवं पढ़ी जाती हैं #
					अश दुराक रहा ५व वर्षा आसा ए म
					<b>AAC:</b> घर पर या इंटरनेटपर उपलब्ध लघु
					कहानियों को पढ़ने व स्वयं के शब्दों में बोलने
					का प्रयास करना
8	अक्टूबर	तित्रली और	कविता गायन	1. कविता उचित सुर तथा लय के साथ गाना।	1. कविता गायन वीडियो द्वारा
	कलांश	कली	तुक वाले शब्द	2. वर्तनीकीशुद्धता केसाथ लिखने की क्षमता का	तूक वाले शब्द लिखिए: कली, बात,डाल, बोलो,
	8		अच्छी महक, बुरी महक	विकास	तितली।
			फूलों के नाम जिल्हों के नाम	3. अच्छी महक, बुरी महक की जानकारी	2. अच्छी महक, बुरी महक वाली चीजों की
			रंगों के नाम	फूलों के नाम लिखना   4. रंगों को पहचान कर नाम लिखना ।	सूची बनाओ   3. वस्तुओं के रंगों को पहचान कर नाम
				४. रंगा का पहचान कर नाम रिखना ।   5. पौधे के विभिन्न भागों का ज्ञान प्राप्त करना	इ. पस्तुजा पर स्ता का पहचान कर नाम   लिखतेहैं।
				5. बाव के विकित सांचा की शांच प्राप्त करना	4. फूलों के नाम लिखो
					5. ऑरिगेमी : रंगीनकागज़सेतितलीबनाना
					<b>AAC:</b> इन्द्रधणुषकाचित्रबनाकररंगभरतेहैंतथारं
					गोंकेनामलिखतेहैं।
9	नवंबर	बुलबुल	पाठ बोधन	1. पाठ को सही उच्चारण के साथ पाठ पढ़ना	1. PDFsharing/ वीडियो द्वारा पाठ का पठन
	कलांश ६		नए् शब्द-अर्थ	2. बुलबुल को पहचानना एवं उसके बारे में चर्चा	
			प्रश्नोत्तर		2. पी.पी.टी द्वारा नए शब्द अर्थ
			पहेली	3. कलगी वाले पक्षियों के नाम	3. बुलबुल संबंधित वीडियो एवं उसके रंग रूप
			पक्षियों के नाम	समूह के लिए एक नाम	और आवाज पर चर्चा
			समूह के लिए एक नाम		4. बुलबुल के बारे में पाँच वाक्य बोलो  5. कलगी वाले पक्षियों के नाम की सूची बनाओ
					५. पशु पक्षी संबंधित पहेलियाँ
					7. समूह के लिए एक नाम दो
					<b>AAC</b> :पाँच पक्षियों के चित्र चिपकाकर नाम
					लिखो
10	नवंबर	मीठी सारंगी	कहानी का वर्णन व नैतिक शिक्षा	1. कहानीको सुनकर उसके के बारे में	1. PDFsharing/वीडियो द्वारा पाठ का पठन
	कलांश ७		वाद्य यंत्र के नाम एवं वर्गीकरण	बातचीतकरते हैं और अपनी प्रतिक्रिया व्यक्त	2. विभिन्न वाद्य यंत्रों के चित्र / वीडियो दिखाना
			तरह-तरह के स्वाद्	करते हैं।	तथा चर्चा ।
			अनुस्वार व अनुनासिक	2. कहानी को अपने शब्दों में सुनाते है	3. तार वाले एवं थाप वाले वाद्य यंत्रों की सूची
				3. पाठ / नए शब्दों को ध्यानपूर्वक ध्वनियों एवं	बनाना
				मात्राओं कई शुद्धता के साथ पढ़ते है।	4. विभिन्न अवसरों पर बजाए जाने वाले बाजे

	ı		I		
				4. वाद्य यंत्र के बारे में जानकारी	पर चर्चा
				5. तरह-तरह के स्वाद की जानकारी	5. खाने पीने वाले चीजों की स्वाद के अनुसार
				6. अनुस्वार व अनुनासिक का ज्ञान	सूचीबनाना
					6. अनुस्वार व अनुनासिक
					शब्दों का अभ्यास
					<b>AAC:</b> अपनेतरीकेसेअलगअलगचीज़ों सेबाजा -
					बनाएँऔर बाजा बजाएँ
11	दिसम्बर	टेसू राजा बीच	कविता गायन	1. कविता उचित सुर तथा लय के साथ गाते है	1. कविता गायन वीडियो द्वारा
	कलांश ७	बाज़ार	तुक वाले शब्द	2. कविता सुनकर मन में उभरे संदेह व कठिन	2. नए शब्द, तुक वाले शब्द
		टेसू	गिनत – अनगिनत	पंक्तियों पर चर्चा करते है	3 . गिनत व अनगिनत चीजों पर सूची बनाना।
		C.	समूह के लिए एक नाम	3. गिनत – अनगिनत पर चर्चा करते है	4. शब्दों को क्रम में लगा कर वाक्य बनाना
			नुक्ता वाले शब्द	4. रचना को ध्यानपूर्वक ध्वनियों एवं मात्राओं	5 .किसके नाम बताना
			टेसू उत्सव के बारे में जानकारी	कई शुद्धता के साथ पढ़ते हैऔर आनन्द लेते है	ज और ज़ के पाँच 🗕 पाँच शब्द बनाओ
				5. टेसू उत्सव के बारे में जानकारी।	6. टेसू उत्सव के बारे में वीडियो, लोकगीत एवं
					चर्चा।
					AAC:टेसू का मॉडल बनाना
12	जनवरी	बस के नीचे	पाठ बोधन	1.सही उच्चारण के साथ पाठ का वाचन	1.बस तथा अन्य वाहनों का चित्र दिखाना
	कालांश	बाघ	नए शब्द अर्थ –	2.Yद्वारा पाठ का आनंदमयी ढंग से outube	2. विभिन्न जानवरों के निवास स्थान तथा जीवन
	10	तेंदुए की खबर	प्रश्नोत्तर	। प्रस्तुतीकरण	पर चर्चा।
		बाघ का बच्चा	शब्द बनाओ	3.विभिन्न जानवरों तथा उनके बच्चो पर चर्चा ।	3. जंगली जानवरों तथा पालतू जानवरों में
			विपरीत अर्थ वाले शब्द	4.जंगली तथा पालतू जानवरों के बीच अंतर स्पष्ट	विभेद करने के लिए पाँच पंक्तियाँ लिखना।
			जानवरों के बच्चो पर चर्चा	करना।	4. इन जानवरों के बच्चो को क्या कहेंगे? जैसे -
				5. बाघ का बच्चा कविता का उचित ताल और	कुत्ता, बिल्ली, मुर्गी, बाघ आदि
				लय के साथ गायन।	5. गोंडी शैली में किसी जानवर का चित्र
					बनाकर रंग भरो
					AAC:"SAVE TIGERS"
					विषय पर पोस्टर का निर्माण।
13	जनवरी	सूरज जल्दी	कविता गायन	1.कविता को उचित हाव भाव तथा लय के साथ	.1PPT द्वारा विभिन्न मौसमो का प्रस्तुतीकरण
.	कालांश	आना जी !	नए शब्द अर्थ –	गाते हैं।	एवं चर्चा
	6	-41 11 -41 0	वाक्य बनाओ	१.२० ८     २.कविता में आये तुकबंदी वाले शब्दों को	2. गर्मी तथा बरसात के ,सर्दी" मौसम में आप
			मौसमो के नाम एवं चित्र दिखाना	पहचानते हैं	क्या क्या करते हैं?" इस विषय पर चर्चा
			नुक्ता वाले शब्द	3. सर्दी व बरसात के मौसम पर अपने ,गर्मी ,	3. अलग अलग मौसम में पहने जाने वाली
			पुनला बाल राज्य	विचार प्रस्तुत करते हैं	पोशाकों के चित्र दिखाना
				४ सर्दी तथा गर्मी में पहने जाने वाली पोशाकों के	4. अलग शब्द छाँटो
				नाम बताते हैं	४. जराग राज्य छाटा     ५. फ और फ़ से पाँच शब्द लिखो
				ן אוווע פן	) जार प्रश्नित भाभ साब्द । ए। खा

14	फरवरी कालांश 6	नटखट चूहा	पाठ बोधन नए शब्द अर्थ – प्रश्नोत्तर किसके पास जाओगे समान अर्थ वाले शब्द एक - अनेक औजारों के नाम टोपी तथा पगड़ी के चित्र दिखाना	1.कहानी को सही उच्चारण के साथ पढ़ते हैं तथा कहानी में आये नए शब्दों के अर्थ बताते हैं   2. कहानी को अपने अपने शब्दों में सुनाते हैं तथा राजा रानी की अन्य कहानियाँ भी सुनाते हैं  3. विभिन्न मात्राओं को पहचानते हैं तथा शब्दों में उनका प्रयोग करते हैं	AAC: सर्दी के मौसम में की जाने वाली क्रियाओं की सूची बनाना    1.द्वारा कहानी का चित्रमयी YOUTUBE   प्रस्तुतीकरण करना  2. दर्जी डॉक्टर तथा अन्य लोगो पर ,मोची ,चर्चा करना जो हमारी मदद करते हैं    3. सिर पर पहनी जाने वाली पोशाकों के नाम बताते हैं जैसे   टोपी आदि , पगड़ी –  4. एक - अनेक अभ्यास    5. हमारे मददगार लोगों के नाम एवं उनके औज़ार    AAC: "रेफ र "का प्रयोग करना सीखना जैसे     गर्मी आदि तथा शब्द बनाना ,दर्जी
15	फरवरी कालांश 6	एक्की दोक्की	पाठ बोधन नए शब्दों का अर्थ ज्ञान नाम वाले शब्द एवं काम वाले शब्द सहायता का भाव विकसित करना	1. कहानी को शुद्ध उच्चारण के साथ तथा भावपूर्वक पढ़ना   2. कहानी में आई दोनों लडिकयों के व्यवहार पर चर्चा करना   3. पेड़ पौधों से प्राप्त होने वाली वस्तुओं के —   विषय में जानना 4. एक से अनेक या एकवचन से बहुवचन बनाना   5. नाम वाले शब्द एवं काम वाले शब्द	1. पेड़ोपौधों तथा झाड़ियो से प्राप्त होने वाली ,   वस्तुओं की सूची बनाना 5 किन्ही 2. मेहँदी किस प्रकार बनाई जाती है इस पर चर्चा करना   3. किन्ही दूध देने वाले जानवरों के नाम 5   लिखना 4. पाठ से नाम वाले शब्द एवं काम वाले शब्दछाँट कर लिखना   AAC: बच्चो को उनकी स्वयं की सुनी हुई कोई भी कहानी अपने शब्दों में लिखने के लिए देना
16	माच	पुनरावृत्ति			

## KENDRIYA VIDYALAYA SANGATHAN

SPLIT OF SYLLABUSCLASS:I

SESSION:2021-22


## SUBJECT MATHS


0	MONTHALO	NIAME OF	KEYCONCEPTS	LEARNINGOUTCOMES	SUGGESTEDACTIVITIES
ა.	MONTH/NO	NAME OF	NETCONCEPTS	LEAKININGOUTGOWES	SUGGESTEDACTIVITIES
No.	OFPERIODS	THELESSON			
	OI I LINODO	IIILLLOOOII			

1.	JULY 10PERIODS	SCHOOLREA DINESSPROG RAMME	<ul> <li>To make thechildren familiarwith thesurrounding s.</li> <li>Todevelopasens eof fondness andbelongingnes s.</li> <li>To developawarenes s ofthemselvesandf eelgood about whotheyare.</li> <li>To inculcate inthem the habit ofschoolroutinea ndget to know aboutthe schoolenvironm ent.</li> </ul>	<ul> <li>Become familiar withsurroundings.</li> <li>Feelcomfortinanew environment.</li> <li>Learntomixwithother students, buildconfidence, developObservation/i dentificationon,self-expansion</li> <li>Enjoyjoyfullearning</li> <li>Learntheimportanc eofpunctuality.</li> </ul>	<ul> <li>Introductionofteachersandchildren.</li> <li>VirtualTouroftheVidyalaya.</li> <li>MorningAssemblyandVidyalay aPrayer. (Audioplay).</li> <li>Recitingrhymes/songs/poems.</li> <li>Activitysheets.Colouring.FilmShows.</li> </ul>
	AUGUST 13PERIOD S	SHAPES ANDSPACE( 5)	<ul> <li>AAC</li> <li>Spatialrelationshi p(positionof theobjects)</li> <li>usespatialconcep tslikeinside/outsid e,</li> </ul>	<ul> <li>Identify the spatialrelationshi p of theobjects.</li> <li>Readthewordsusedfor the differentpositionsofth eobjects.</li> <li>RelatedVocabular ydevelopment</li> </ul>	<ul> <li>Sing-song session         Shapesshapesweareshapeswewould     </li> <li>Drawing and colouring. (Activity sheet ondifferentshapes)</li> </ul>

above/below,
top/bottom andfar/nearet c. Identify the basicshapes and learn thenamesoftheshapes.
<ul> <li>Identify and drawthings which arenear-far, inside-outside, above-below etc. Comparethe size of theobjects. (smaller-bigger, taller -shorter,</li> <li>Observe the shapes ofthe things in theirsurroundingsandnamethem.</li> <li>Draw various shapes.(Sun,moonandstars.)</li> <li>Learn the vocabularyrelatedto shapes.</li> <li>Round and solidobjectsrollandflatobjectsslide.</li> </ul>
Small -smaller – smallest)etc  Sort,anddescribet heobjectsontheba sisof shapes  Draw lines for the one-to-one correspondenceto understand as manyas.
<ul> <li>Sort2-         Dshapessuch as flat objectsmade of card,etc.Sortingac cordingtoshapes.</li> <li>Objectsthatrolland slide- sold objectsround</li> </ul>
sided and flatones.
One-to- onecorrespon dence


Asmanyas




















NUMBERS FROMONETO NINE(5)	<ul> <li>Learn the numbersand the NumberNames</li> <li>Comparison ofnumbers/objects</li> <li>Problem solvingability will bedeveloped.</li> <li>Conceptof'Zero'</li> </ul>	<ul> <li>Read and writenumbersandn umbernames</li> <li>Vocabulary developme nt(more/les s)</li> <li>Counts the numberscorrectly.</li> <li>Writethenumbers ; "just before", "inbetween" and "justafter" Ascending/descendingorder.</li> <li>Candoforwardand back counting.</li> <li>Know the value of Zero.</li> </ul>	<ul> <li>Usenumbercards with thenumberof dots.</li> <li>Identifythenumberanddrawtherequired objects.</li> <li>Oralexercise forthenumbernames.</li> <li>RhymeTenlittleduckswentoutoneday</li> <li>Anumbercard with 0 andnodots.</li> <li>Related Activity/Work sheets will beprepared and sent to the children inWhatsApp to complete the same in theclassworkbook.</li> </ul>
ADDITION(3)	<ul> <li>Additionsbringin g together/joining.</li> <li>facts up to nineusing concreteobje cts.</li> <li>Introduction of thevocabularysay more, in all,altogetheretc.</li> </ul>	<ul> <li>Learnthetermsrelate dto addition: add,join, altogether, totalandplus (+)</li> <li>Do additions with thehelp of pictures andnumerically.Con structadditionfactusi ng pictures andnumerically.</li> <li>Countthenumberfro mthebigger numberin</li> </ul>	<ul> <li>Showing different number of fruits in differentbaskets,askchildrenhowmanyfruit saretherealtogether.</li> <li>AdditionFacts:Withconcreteobjectstomake ,say 5, in as many ways as one can. Sameactivity may be repeated with differentnumbers.</li> <li>Commutative property of Addition: Helpchildren understand and learn the commutativeaspectof addition usingconcrete objects.</li> <li>Zero in addition: Put 5 flowers in the vasewheretherewere2</li> </ul>

		flowersandaskhowmany

		<ul> <li>Commutativeprop ertyinaddition</li> <li>Zeroinaddition.</li> <li>Addition usingonlynu mbers.</li> <li>Solves day-to-dayproblemsrelat edtoaddition ofnumbersup to 9</li> </ul>	forwardway.  • Knowthevalueof Zero.  • Able to developproblem solving abilityby forward countingforwardcoun ting.	<ul> <li>are there now?2+5=7</li> <li>Now put another 5 flowers in a vase withoutanyflowersandaskhowmanyflower sdoesithavenow?0+5=5</li> <li>Speakoutanytwonumbersandsatwhatdoes3 and5 make?</li> <li>Encouragethemandmakethemunderstandth athow addition is useful in our daily lifesituations.</li> <li>Presentproblemsorallytoachildandaskthem tosolve.</li> <li>In a garden there are 3 orange trees and 5mangotrees. Howmany treesarethereinall?</li> </ul>
SEPTEMBER 13PERIODS	ADDITIONCONTD (2)SUBTRACTION (3)	<ul> <li>Subtractsnumbe rsusing 1to 9</li> <li>Subtractiona stakingaway</li> <li>Introduction ofvocabulary relatedto subtraction saytake away, howmany more/less,leftetc</li> <li>Zeroinsubtraction</li> <li>Solves day-to-</li> </ul>	<ul> <li>Learnthevocabular y:take away, remove,left, remaining andminus(-)</li> <li>Dosubtractionswithth ehelp of pictures andnumericals.</li> <li>LearnthevalueofZero is nothing (NO) inSubtraction.</li> <li>Subtract two numberswithoutusin gconcreteobjects.</li> </ul>	<ul> <li>Collectsomeobjectssaypebbles,marble s,pencils,beads, ice-creamsticks, Leaves etc.(only9).         Thereare9marblesinabowl.Askthestudentt o take 4 marbles from the bowl and find outhowmany are left?</li> <li>There are 9 marbles with you. Your brother hastaken all the 9 marbles from you how manymarblesareyou left with?</li> <li>Tosolvetheabstrac tproblems7 –3 =4         Thereare6birdson atree.2birdsflewawayhowmany are left?</li> </ul>

	dayproblemsrelat edtosubtractionof	

3.	NUMBERS TENTOTWENT Y(5)	<ul> <li>Knowledge ofnumbersupto2 0.</li> <li>Computes,comp ares and triesto manipulate thenumbers.</li> </ul>	<ul> <li>Read and writenumbersandn umbernamesupto 20</li> <li>Comparesthenumbe rsup to 20.</li> <li>Forward/backwa rdcounting.</li> <li>Identifythebiggest ,smallest.</li> <li>Write numbers: missingnumbers, "just after", "just before", "inbetween."</li> <li>Ascending/descendingorder.</li> <li>Learntheplacean dplace value of thedigits.</li> <li>Readandwritenumber sinforwardandbackwardorder.</li> </ul>	<ul> <li>Useconcrete objects tocount up to 20.</li> <li>Useplay moneyfor makingamounts of 20.</li> <li>Ask the children to keep 20 ice-cream sticks,makeabundleof10stickswitharubbe r bandandthe remaining ten sticksloose. Now ask one child to show 13 sticks withoutopeningthebundle.</li> <li>Related Activity/Work sheets will beprepared and sent to the children inWhatsApp to complete the same in theclassworkbook.</li> </ul>
	TIME(3)	<ul> <li>Knowledge oftermsrelate dtotime.</li> <li>Understands thesequence of theactivities that areperformedath ome.</li> </ul>	<ul> <li>Gets familiar         withmorning,noon,eve         ning,nightterms.</li> <li>Attempts to tell         theactivitiesoftheda         yinsequence.</li> <li>vocabularyandreal-         lifeexperiences.</li> <li>Can         differentiateshor         terandlonger</li> </ul>	<ul> <li>Talk about changes that occur in nature in themorning, noon, evening and night.</li> <li>Childrentalkabouttheactivitiesperformedby themevery-day in a sequence.</li> <li>Discussesthesequenceofactivitiesthata reperformedto makepoori/roti/idli/dosa.</li> <li>Estimatesandtellswhichactivitytakemore time?</li> </ul>

	Estimates the timetaken for differentactivitie s.     Numberofdaysin week     Number of monthsina year.	duration of differentactivities performed byhis family membersandothers.  Learn the week daysandmonthsofthe year.	*Goingto school bybicycle orby scooter *Eatingrotior drinkingmilk *Fillingapotor fillingatumbler. Singsongsession(weekdays/months)
TERM - 2OCTOBE R4PERIOD MEA S (4)	<ul> <li>Understandth edifferent termsrelated tomeasurem ent.</li> <li>To identify thegiven objects usingappropriatet erms.</li> <li>Measure theobjects with</li> </ul>	<ul> <li>Learn the termslong/short, tall/short,thick/thin, heavy/light,and differentiate andidentify/represen tthemthroughpicture s.</li> <li>Understandstheidea oflengthand distance.</li> <li>Attempts to tell thelength of the TV, table,book, mobile phone,lengthofthero omwithfingers, hand-</li> </ul>	<ul> <li>Previousknowledgewill betested byshowing Concreteobjectstodifferentiatethem.</li> <li>Tomeasurehowlongisarope,andhowfararet hetwo trees in thepark?</li> <li>Measuresthelengthofthefrock,skirt,book With the hand span and the length of the roombythe foot span.</li> </ul>
	thehandspan, fingers,footspan etc.  IBERSTW Y-ONETO Y(8)  • Knowledge ofnumbersupto5 0. • Computes, comparesand tries to	<ul> <li>span andfoot-span.</li> <li>Read and write numbersandnumberna mesupto50</li> <li>Comparesthenumbe rsup to 50.</li> <li>Forward/backwa rdcounting.</li> </ul>	Artintegration Use concrete objects like beads or ice-cream sticksto count up to 50.  • Useplay moneyfor makingamounts of ₹50.  • Ask the children to keep 50 ice-cream sticks,make a bundle of 10 sticks with a rubber band andsome(ten)sticksloose.  Nowaskonechildtoshow33,26, 47 sticks withoutopening thebundles.  • Related Activity/Work sheets will be prepared andsenttothe childrenin WhatsAppto

manipulatethenumb ers. • Placeand placevalue	<ul><li>Identifythebiggest ,smallest.</li><li>Writenumbers:missing</li></ul>	completethe

			numbers, "just after", "justbefore", "in between." • Ascending/descendi ngorder. • Learn the place and placevalueofthe digits. • Read and write numbersin forward and backwardorder.	sameinthe classworkbook.  Music integratedNum bersong https://www.youtube.com/watch?v=xmRvecRHr KcNumbers Song 1 to 50   Learn Counting Numbers   3DNursery RhymesForKidsbyFarmees-YouTube
	DATAHANDLI NG(4)	Torepresentthegive ninformation usingpictureand symbols	Students would be able tocollect and recordinformation in his/her ownway.  Students would be able togive their own views ontheir recorded informationanddiscuss with others.  Students would be able tosolve problems in their real-lifesituationsrelatedtodat ahandling.	Write the names of the family members and find outthe greatest number of letters and the name with theleastnumber ofletters.  List out five vegetable they like the most and findoutthegreatestnumberoflettersandthename with
DECEMBER 10PERIODS	PATTERNS(4)	Learning to observerelationshi ps to find - connections -to makedeductions,g eneralization andprediction.  Enhances thinkingabilityimp	Students would be able toidentify the pattern rightfromschool to home.  Students would be able torecognise the pattern inpictures, shapes, numbers, alphabets, colours	ArtIntegrated Create patterns using basic shapes involvingcolourconcepts. Repetitionofthegivensequenc eGrowing patterns of the shapesNumbersequence Growing pattern (by one number and skip countingby 2,3,4,5,10,)

	rovethe	andgrowinganddecreas ing	

	problemsolvingability.	patterns. Students would be able tounderstand the basic rule ofcreating a pattern and canextendthesequence. Students would be able tocreatepatternsoftheiro wn.	Pattern involving forward and backward counting. Music integrated https://www.youtube.com/watch?v=m EO721PAjxl
NUMBERS50TO HUNDRED(6)	Knowledge of numbersup to 100.  • Computes, comparesand tries to manipulatethenumb ers.  • Placeand placevalue	<ul> <li>Read and write numbersand number names upto 100</li> <li>Comparesthenumbe rsup to 100.</li> <li>Forward/backwa rdcounting.</li> <li>Identifythebiggest ,smallest.</li> <li>Write numbers: missingnumbers, "just after", "justbefore", "in between."</li> <li>Ascending/descendingorder.</li> <li>Learn the place and placevalueofthe digits.</li> <li>Readandwritenumbers</li> </ul>	<ul> <li>Use concrete objects like beads or ice-cream sticksto count up to 100.</li> <li>Useplay moneyfor makingamounts of ₹100.</li> <li>Ask the children to keep 100 ice-cream sticks,make a bundle of 10 sticks with a rubber band andsome(ten)sticksloose. Nowaskonechildtoshow93,76, 67 sticks withoutopening thebundles.</li> <li>Related Activity/Work sheets will be prepared andsent to the children in WhatsApp to complete thesamein the classwork book.</li> <li>MusicIntegrated https://www.youtube.com/watch?v=B5iAW-inkPw</li> </ul>
		inforwardandbackwar dorder.	

JANUARY1 2PERIODS	MONEY(4)	Introducecoinsand currencynotes. Sorting out all the coinsfrom the givencollection. (₹1, ₹2, ₹5)To read the price tag onapacket of chips,	Demonstrates use ofnumbers in identifyingmoney.  Appreciatesandusesth emoneyin day-to-day	Identifythevalueofthegivendenominationcoins and currency notes and write the value.  Make the given amount using different combinations of the coins (for ₹2,₹3,₹4,₹5,₹6) Make the given amount using different combinations of the ₹10 notes (for ₹20,
		·		₹30₹40,

	maggichoccos,biscui tsetc. To find out the totalvalueofthecollec tion.(coins/notes) Make a given amountby using coins/notes ofdifferentdenominat ions.	buying and sellingsituations.  Attempts to make use ofsmall amounts of money byusing 3-4 play notes of different denominations indifferentways.  Describes ways to findbalance amount of a givenamount after the purchase of given item.  Estimates/approximates themoney obtained in balanceinsuch buying situations.	₹50₹100) Guess the price of the given item.(water colours,claypackets,pencilbox.Packofpencil scrayonsetc.)  Moneysongforkids Indianmoneysong Indiancurrency WATRstar-YouTube
HOWM/CCE(2)	esand tries to manipulate thenumbers. • Placeand placevalue	<ul> <li>Learn the place and placevalueofthe digits.</li> <li>Write the numbers for thegiven collection (tens andones)</li> <li>Comparesthenumbers.</li> <li>Identify the biggest,smallest.</li> <li>Compute the value of agiven item. (in terms ofmoney)</li> </ul>	Identifytheplaceandplacevalueofthedigitsoft hegiven number. Drawcollectionoftensandonesandwritethe number. Writethebiggestandthesmallestnumberfromthegi ven list. Find out the cost of the items?https://www.youtube.com/watch?v=a4 <u>FXI4zb3E4</u>
FEBRUARY REVISION	NCCE		

# KENDRIYAVIDYALAYASANGATHANSPLIT

# UPSYLLABUSFORTHEYEAR2021-22

CLASS:II

# SUBJECT:MATHEMATICS

S.N O	MONT H/NO OFPE RIO DS	NAME OFTHEL ESSON	KEYCONCNEPTS	LEARNINGOUTCOMES	SUGGESTEDACTIVITIES
1.	April (08)	What islong,wh atisround ?	Observationofobjectsinth esurroundings and comparingwith3Dshapes.	1. Identifies the objects shown andcompares withbasic3Dshapes suchascone,cuboid,cubeandsphe rebytheirnames.	Different things will be shown.Studentswillclassifysimilarl ookingthings.
			<ol> <li>Discussion         onthetextureoftheobjectsand         classifyingthemintosmoothor         rough.</li> <li>Knowledgeaboutedges         ,cornersandfacesofdifferentob         jects.</li> </ol>	Classifythingsassmoothand rough.	*Children are blindfolded and areaskedtofeeltheobjectsbytouchin gandgroupthemintosmoothandroug hobjects. *Childrenareaskedtodrawfewthingsh aving smooth surface and roughsurface.SharingvideofromDiks ha.
			4. Rollingandslidingobjects.	3. Identification ofedges, cornersandfacesofdifferent3D objects.	* Children are shown differentgeometrical 3-D shapes to makethemunderstandpropertiesli
			<ul><li>5. Longandroundthings.</li><li>6. Thingswithflatsurfacescan bestackedoneoveranotherbu tthing with round surfacecannot.</li></ul>	4. Identificationofthingsthatroll,s lideandbothrollandslide.	keedge ,cornerandfaceofanobject.(cube, cuboid,cone,cylinder) * Here teacher demonstrates howdifferent objects prop up on theimprovised ramp made by theteacher. Before demonstration aguessinggameisplayed.childrena reasked to guess if the shown objectwouldrollorslideordobotho

		nthe rampandthenwouldactually

			thete move all,to build craye They	erve what government on the seacher demonstrates year, pencil, ing block, coons, etc.	nstrates slide.Obje eraser, b ins, bottle ecordthei	their ectslikeb eads, e caps, robserva
		5.Understandsaboutlongandround objects.	ared areas surfa bject They	hameof theobject  ball beads coin  ferent types isplayedonthisked classify aceobjectsands. vareaskedtofestiow. surface	etableand the into drounds	dchildren flat urfaceo uble
			Yout	ubevideoonth	nesameis	shown.

				6.Propertiesoflongandroundsurface objects.	Activity o show that long androundobjectscannotbesta ckedoneovertheother.  * Teacher asks children to make atowerwiththeircolourpencilsandw iththeirnotebooksandwritetheirco nclusion. Childrenunderstandthat making tower with flat surfaceobjects is possible and not withcurvedsurface.
2	April(04) June(04)	Countin ginGrou ps	Counts,recognizes,readsan dwrites numerals fornumbersupto99.	* Readsandwritesnumeral sfornumbersupto99.  * Writes2-digitnumberscorrectly.	* Avideoinvolvingnumbersupto9 9 isshown to children forunderstanding reading andwritingofnumerals *
			Before/after/betweennumber sMoreorless,guess Encirclethecorrectanswer.		* Children are asked to list out itemsfoundaroundthemwhicharefou ndin20's , 30's , 40'sso on. Forexampletheyhavein20'sEtc.
			CountinginGroups/PairsOrdi	*Usesplacevalueinwritingandc omparingtwo-digitnumbers.	* Placevaluesofonesandtens arediscussed.
			nalNumbers	*Arranging the numbersin increasing/decreasing order.	*Worksheetforsolvingisgiven.  * teacherdisplaysobjectsintwogroups . One group having more and onehavingless.Childrenidentifym oreandlesscollection.  *A set of numerals are
				* Formsthegreatestandsmalles ttwo-digitnumbers.	givenforarrangingtheminin creasingordecreasingorde r.  * Childrenareaskedtomakebiggest andsmallestnumberfromthegiven digits

				*Guessescorrectlythetotalnumber of items placed in different groupswithoutcountingactually. *Understandsthestrategyofco untingingroups.	.(Thedigitscanberepeatedalso.) *arrangementofdifferentobjectsin groups of 2's or 3's or 4's can bedone and shown to children andchildren askedtellthecountwithoutactuallyc ountingtheobjects. Theydiscoverthestrategyofs kipcounting to find the total.Forexample:Findthetot alno.ofcherries.  Findthetotalno.ofshoes.
				*Differentiatescardinalnumbers andordinalnumbers.	PracticeexercisesfromDiksha.  Story of the big carrot will beshared.PowerPointPresent ation.  Youtube video on ordinal andcardinalnumberswillbeshown.  Worksheetonthesamewillgivenfor solving.
3	July(06)	Howmuc hcanyou carry?	<ol> <li>Measureme ntofWeight.</li> <li>Comparingheavieran dlighterobjects.</li> <li>Comparingtheweightsof</li> </ol>	Understandtheconcept     ofthe term "weight "of     anobject.      Tobeabletocompare     theobjects as     heavier/lighter.      Understandthatheavier	Listeningtodonkeyandsalt story through You tube andaskingsomecomprehe nsionquestionsrelatedtow eight  *Holdingthingsinhandsandfeelthewei ght.

			different things on asimplebalance/see-saw.	thingswillgodownonas eesaw/balance.	*Improvising asee-saw (simplebalance)using the ruler andcomparingthe
			4. Weight of different objects and their sizes.  5. Ability to lift the weights by different people/animals.	<ul><li>4. Tounderstandthatweightof the objects does notdependupontheirsizes.</li><li>5. Tobeabletoguessth eweight of an object andverify.</li></ul>	weightoftwoobjects.  Withhelpofparents,makingthe modelofabeambalance.  *Discussingandsharingtheexperi ences ofchildrenwhiletheyobservediffer entbalancesforweighingobjects.  *Placing a big size plastic ball
					andsmallsizeironballonthetwopan sofasimplebalance.  *Carryingdifferentthingsinhandsbyt hechildren, how much their parentscan hold, discussion on animals thatcarry loadsandsharingavideoonit.
4	July /06	COUNTINGI NTENS	Concept of counting in tensCounting collection ofgivenobjects grouping them in to10s(28=20+8)  Placevalueoftwo-digitnumbers(onesan dtens)	Tobeabletorepresentatwo-digitnumber in place valuechart.  Applytheunderstandingofplacev alue of numbers in grouping andrecognizingthem.  To be able to group the	Writing the given two-digitnumberinexpandedform. Write expanded form for any 10numbersforpractice(notexceeding99). A Power Point Presentation for thestoryofthechickensandthecleverfoxfromDIKSHA.
			Apply alternate strategyforadditionand subtractionofnumbers.  Use of concrete objectsforrepresenting numbers	givencollectionintobundlesoftens andonesandalsotoformthenumb ercorrectly.  Abletobreakthe givennumberintotensandones. Developalternatestrategiesf oradditionandsubtraction.	*Children will be provided with acollection of things (biscuits, icecreamsticks,marbles,matchsticks)andtheywillbeabletogroupth emintotensandones. (example48flowers,makegarland oftenflowers40+8)

					*AVideooncountingintensfromDIKS HA. Practiceexercisesfromtextbook page27. Makeagoodguess.Textbook exercisepage28. Arrangementoftenbindisin differentpatterns. ARTINTEGRATEDPROJECT. Paste/draw10bindisindifferent ways.Writingtenas 5+5,3+4+3etc., Activityfrompagenumber29  Worksheet Moreactivitysheetswillbeprovidedb ythe teacher to reinforce theconcept. PowerPointPresentationfromDiksh aon 'makinggroups.
5	Augu st(06)	Patterns	Designsonwalls,grills,tiles andsaris,shawlsandbed sheets. Patterns withgeometricalshapes.Patt ernswithnumbers.  Develop mathematicalthinking,art and craft,drawing Creatingpatterns oftheirchoice.	1. Tobeabletoobserveandidentify the patterns in designs in hisimmediatesurrounding.  2. To be able to understandrulefollowedin a givenpatternandextendedf urther.	Give opportunities to thechildrentoobservediffer entpatterns and designs on theclothes/saris/curtains,e tc.,andotherthingsathome likeiron grills, tiles, window,doorgrills,etc. *Showingavideoonyo gapyramidwherepatt ernisformed. *Encouraging children to play blockpatterngamesandonlinepatte rngames.  *Incompletepatternsaredisplayeda nd children are asked to identify theruleand completethepattern.

·	1		1	,
			3. Tobeabletounderstandan didentifynumberpatterns	*Encourage children tomake/extendnumberpatter ns.Discuss with them variousotherpossible numberpatterns.
			4.Recognizing the basicunitsofgeneratingp atterns.	*Paper folding and cutting activitywherethechildrenwillbeab letoseetheformationofpattern.  *Patternparadesongwillbeshared
			5.Creating block pattern bystampingthumbprints,leafprin ts,vegetable printsetc.	fromYoutube.  *Showing different designs andhelping the children to verbalize theirexperienceof observing patterns thattheyhave,byaskingquestionsli kedoyouthinkthatsomedesignares beingrepeatedinthisdesign.  *Encourage the child to makedifferentpatterns/ drawings bystampingusingladyfinger,potato ,threadorwithotherstamps.  *Childrenmake different kinds ofpatternsusingleaves,flowers,spoo ns,matchstickslikeputtingonevertica llyandother horizontally, two upward,then twodownward,etc  *Children will match thecorrectpatternbyobser vingthepicture.  *Completingthedesignby drawingpattern. Dikshalink,mentionedinAAC.

6	August(06)	Footprints	Tracinghandandfoo tof Different membersinthefamil y.	To be able to trace and identifythehandandfootofselfandp arents.	*Tracingofhandandfootofdifferentfa milymembers. * Youtubevideorelatedtothe conceptwillbeshared
			Footprintsofanimals.  Identification ofgeometricalshapesb ytracingtheobjects.  Drawingpictureswithgeometric alshapes.	2.knowaboutthefootprints of Animals.	* Worksheet ofmatching footprintswithanimals. * Childrencantakethefootprintsof different toy animals on a tray ofsand. *Childrenwilltracedifferentobjectsli kebottlecap,bangle,eraser,asliceof breadandidentifythemwiththe basicshapes.
			Thingslookdifferentfromdiffere ntsides	<ul> <li>3.To be able to identify theGeometricalshapesthatrese mblesbytracingdifferentobjects.</li> <li>4. To Identify and count thedifferentGeometricalshape sinagivenpicture.</li> <li>5.To visualize things from differentsidesandunderstandthed ifferences.</li> </ul>	* Children will make their owndrawingbyusingdifferentsh apes.  * Childrenwillidentifyandcountt he shapes in Tarini's picturegivenintextbooks.  *Related activity sheet will beshared.Completethemissingp art/incompletepictures.

7	Septembe	Jugs	Conceptof	*Measuresandexpressesthecap	Engagechildren
	r(06)	and		acity of a container using non-	inmakinglemonade. To count
		mug	capacity/volume.Learning to	standard units such as cups,	the number
		S		glasses,Jars,bowletc.	ofdropsinalemon,inhalfalemoni
			make	Estimation(bylookingatthesizesofth	ntwolemons
				e containers) and	andinthespoon.
			anestimation.Comparisonofca	measurecapacitiesofcontainersusi	*Askingquestionslikeifforone
				ngnon	glass, one lemon is needed
			pacities.	–standardunitslikecup/glassetc.	howmanylemonsareneededfor
					sixglasses.
			Utilityofwaterinourdaytod		*Childfirstmakesandestimateandt
			aylifeandtosavewater		henchecks correctness of
					his/herestimate byfilling different
					sizebottleswiththesamecuporagl
					assandfindhowmany
					cups/glassesfilltheirbottle.

Septembe	6	REVISION	*Compares the capacities of given containers and arrange sinincreasing or decreasing or der.  Compares capacities of bigger containers with smaller containers and writes the conclusion.	* Draw and circle the picture ofthevesselwhichcanholdm orewater. Activity2 * Arrange the given picture ofcontainersinincreasingorderofth eircapacities. Activity to find out howmanytimesbigger/smaller: * Child fills water in a biggercontainer with a small containerand draws conclusion as to howmany times the capacity is biggerorsmallerinrelationwiththe other. * VideoonThestoryofthirstycroww illbeshownfromDiksha. * Askingthechildrentocounthow muchwater(inmugsorbuckets)i sused in theirhouse for each of theactivities like bathing, washingclothes, washingutensils ,drinking, etc., and note the observ ations and encourage them to save water.
r	U	INE VIOIOIN		

8	October(1 5)	Tens andOne s	Tenisequalto10ones	Readsandwritesnumbersi ntensandones	<ul> <li>Student uses real objects likepencil, ice-cream stick, crayonsetc.tomakebundleso ftensandones.</li> </ul>
			Numbernames	Countsandrecognizesth enumber	<ul> <li>Moneygame.</li> <li>To make given amountusing coins and notes(One- rupeecoinsand10- rupeenotes)</li> </ul>

			<ul><li>Appliesthestrategyfo raddition</li><li>Writingnumberintens andones</li></ul>	<ul> <li>Groupsthegivencardsinten sand ones to form the numbercorrectly.</li> <li>Solvesproblemsrelatedtoda y-todaylifesituations.</li> </ul>	<ul> <li>Usescards 1 10 torepresentthenumber.</li> <li>Thereare balls.lfyoumake a pack of tens, then therewillbe tensand ones.</li> </ul>
					Gamesrelatedtotensandone s.Atoyshop     Worksheet      ArtIntegration-Draworpastenotesandcoin s     Music-Placevaluepoem     Place Value Poem     The ones are on the right     The tens are next in line     Move one more to the left     For the hundreds every time.      Toy-Ball,toycurrency
9	November (15)	MyFunday	Daysofweek.Monthsin ayear	<ul> <li>Getsfamiliarwithdaysofthe weekandmonths.</li> </ul>	<ul> <li>Teacherwillprovidethestudents a breakfast chart. Then he/shewill prepare some questionsrelated to the chart. Ex: OnTuesdayleat Grid ofAlphabetsaregiven.</li> </ul>

	1	<u></u>	1						
				Р	U	R	I	Н	
				Х	V	Α	D	Α	
				Υ	В	Α	L	L	
				R	0	Т	I	W	
				S	D	0	S	Α	
		<ul> <li>Fruits,festivalsetc.</li> </ul>	<ul> <li>Distinguishes seasonal</li> </ul>	•	Fra	mesc	meai	estion	nsgiveni
		month-wise.	fruits, vegetables, festivals,						ncircle
		monur-wise.	flowers, foodetc.month-						thsinata
			·						
			wise.					king	
					frui	tscom		hemo	nthof
								We	
					cel	ebrate	Chris	stmasf	estivalin
					the	month	of.		
		Timetable					-	tahlaiı	nclassan
		- Timotable	Reads the time table						
					avv	ıııbı <del>c</del> b	aicai	imeta	DI <del>C</del> .
			andpreparesthetimetab						
			leforhim/her.	•		ivity			
				•				liketoc	doinyourf
					avo	oritem	onth.		
				•	Ca	lenda	r activ	ity-Se	26
								nd ans	
							aai a	iia aii	30001
					lon		manth	a diff	orontooo
							monu	is,aiiie	erentsea
			<ul> <li>Identifiestheorderofmonthsi</li> </ul>		sor				
			nsequence.	•	Co	unting	jofmo	nthso	nKnuckle
				1	S				
					۱۸۱۸	rkshe	ωt		
				"	V V C	/			
				1					
				•		Integra			
					Dra	awfruit	sand	/egeta	ables
				•	Pa	ste pi	ctures	6	
				1				s/vege	etable
				1				asons	
				•	Mu	SIC-SE	eason	ssong.	

					The Seasons Sor (I)  Winter, Spring Summer, Fall There are seasons, four in all! Look outside and you will see, it is, yes-siree!
10	November	Add	Numbersandwayso	Addstwo-	<ul><li>Toy-Plasticfruitsandvegetables</li><li>Batandballactivity</li></ul>
	(10)	ourpoi nts	faddition.		Students will toss the ball with the batuntil it falls down. They count numberoftimestheyhavetossedthe ball.Eachstudentwillgettwochances .Thentheywilladd.  • Ex:15+7=
			<ul> <li>Addition of two- digitnumberwithone- digitnumber</li> </ul>	Addsthenumbersmentally.	<ul> <li>Snake and ladder gameAddingofnumbersusingnumb ergridchart(1- 100).Theboardhasnumbers from1to99.Tossacoin.Twostudents will play. Head-move 10 steps.</li> </ul>
			<ul> <li>Addition of two- digitnumberwithtwo- digitnumber</li> </ul>	<ul> <li>Solves problems related toadditionindailylifesituatio n.</li> </ul>	Tail-move1 step.  • Shopping game- Additionofnotesandcoins.
			Additionwith number lineandmoneynotes	<ul> <li>Exploresthewaysofequa Iregroupingandadding.</li> </ul>	<ul> <li>Studentswillexplorethewaysof equal grouping and simplemethods of addition usingnumber line. (Draw number lineonground,byjumping.)</li> <li>Worksheet</li> </ul>

					ArtIntegration-Drawing a Snakeandwritingnumbersupt o100  Music-Beessong.  Bees and Bees  Bees Flying in and out of the hive, Buzz, buzz, What do you see? Lots of honey for you and me!  Toy-Bat,ball,toycurrency
11	December (09)	Lines andLine s	<ul><li>Differenttypesoflines</li><li>Standinglines</li></ul>	<ul> <li>Recognizesthebasiclines.</li> <li>Classifies standing line,sleepingline,curve</li> </ul>	Few objects like scale, coin,matchstick,bottlecape tc.aregiventostudents.The studentwill look at the object he/sheusesanddrawsthem
			<ul><li>Slantinglines</li></ul>	<ul><li>dline</li><li>Makesdesignswithlines,</li></ul>	<ul> <li>Matchstickgame.Usingmatch sticks make numbers andstanding letters.</li> <li>Classify theminto standing lineletters/numbers.</li> <li>Slanting lineletters/ numbers, Sleeping lineletters/numbers</li> <li>Worksheet</li> </ul>
				curves,dots	Art Integration- Makeobjects/designsbyjoinin gdots.

 <u> </u>		

			Sleepinglines	Drawsdifferentlines.	<ul> <li>Drawingpictureswithdifferent kindsoflines.</li> </ul>
			<ul> <li>Curvedlines</li> <li>Funwithmatchsticks</li> </ul>	Solvesproblemsrelatedtoda ytodaylifeactivities.	• Findoutdifferentlinesinthef ollowingpicture. • Toy-Scale,coin
			Linepictures		Music-Classicaldance
			Linepictures		iviusic-Classicalualice
			<ul> <li>Dancinglines</li> </ul>		
12	January(1 5)	Give andTak e	Additionandsubtraction by writing the numberintotensandon es.      Wordproblems	<ul> <li>Addstwo-digitnumbers</li> <li>Subtractstwo-digitnumbers</li> <li>Solveswordproblems</li> <li>Calculatesthequizquestion sorally(mental-maths)</li> </ul>	<ul> <li>Beads, match sticks, pebbles, buttonsetc. are givent ostudents. They will make groups of tensandones and will dothe add ition of two-digit number with two-digit number.</li> <li>Use of puppets for creating interest to practices ubtraction (Breaking into tensandones)</li> <li>A mock shop arranged in the class for buying and selling. Additionand subtraction takeplace.</li> <li>Conducting quiz related to verbal sums using number cards and picture cards.</li> <li>Worksheet</li> </ul>
					<ul> <li>ArtIntegration-Drawingofbeads</li> </ul>

					Toy-Beads,toycurrency
13	January(0 8)	TheLongest Step	Measurement by non- standardunits like fingers,handspan	<ul> <li>Measures different length ofthingsbyfingers, handspan andfoot</li> <li>Knowsaboutthethingswhic hcanbemeasuredbyhands panandfingers.</li> </ul>	<ul> <li>Measuring of things in classroomlike blackboard, table by fingers, handspan.</li> <li>Measuringclassroomusingfoot.</li> </ul>
				Represents the instructions inpictureform.	<ul> <li>Measuring different body partsof a child with the help offingers, handspanandcompar ingthemeasurement with his friends</li> <li>Measure and draw. Students will measure and draw in any direction from the given reference object. Ex: Drawatree from pond. (pondisthere ference object)</li> <li>Worksheet</li> </ul>
					<ul> <li>Art Integration-Draw thefootstepsofababy,wo man,man,animaletc.</li> <li>StoryofRabbitandTortoise(us epuppet)</li> </ul>
14	February( 18)	BirdsComeBi rdsGo	Additionoftwo- digitnumbers	Addsandsubtractstwo- digitnumbers.	Deers in forest-story     (usepuppet). Ppt showing     group ofanimals (deers)     running     fromoneplacetoanother.Again     onemoregroup of deers     joined them. Letus see how     many deers are there(in     large group) Narrate a
			<ul> <li>Subtractionoftwo- digitnumbers</li> </ul>	Addsandsubtractsbybreakin gthenumber	storyand ask questions on additionandsubtraction.  • Additionandsubtractionoftwo-digitnumbersusing10X10grid(

		choosetwonumbers)
		·

					<ul> <li>Game-Passing the parcel game. Put some two-digit number cards in abox. Play a number song and pass theboxamongthestudents. Whenthe songstops the student holding the box picksup two number cards from the box andwill add and subtract the two-digitnumbers</li> <li>Solveswordproblemsfromtheir daily life on addition and subtraction</li> <li>ArtIntegration-Drawthetreesinthe school showing differenttypesofleaves</li> <li>Music-Numbersong</li> <li>Worksheet</li> <li>Toy-Box</li> </ul>
15	February( 05)	How manyPon ytails?	Countsandwrites	<ul> <li>Counts the number of similar objects and makes atable</li> <li>Counts the letters</li> <li>Interacts with one another insmall groups and collects information and fills the dataint abular form.</li> </ul>	<ul> <li>Collectionofobjectslikepencils, pens, erasers, leaves etc. in classandgroupingthem</li> <li>Lettersinnames.Namestartin gwith A. Name starting with S.Name starting with R. Groupthem and write numbers andanswerthequestions.</li> <li>Answerthequestionsbasedo npictorialrepresentationofdat a.</li> </ul>
16	March		REVISION		

### KENDRIYA VIDYALAYA SANGATHAN SPLIT UP SYLLABUS -2021-2022 EVS (Term 1)

Class: 1 MONTH/NO. OF PERIODS: JULY /12

### SCHOOL READINESS PROGRAMME.

		lesson			
1.	August 4 Periods	MY Family Theme- I and My Surroundings			Singing Rhymes related to Family like Father finger Music Integrated Learning
			What is a family	Recognizes the family members	In a virtual class children are asked to introduce their family members to their class ( AAC ) OR Show their family photo and speak.
			Family members	Identifies the type of family they live in.	PowerPoint/video on types of family. Speak to their elders and find out
			Types of family.	Classifies the family according to the number of members	how many members were there in their times, how they used to help and care for each other (AAC)
			Family members and the relationship they share.	Describes relationship among family members and tells relationship they share with each other.	Draw a family tree paste pictures of their family members and write the relationship you share with them.  Art Integrated Learning
			Role of family members	Describes role of family members Imbibes values like love, sharing and caring respect for family members.	Role playChildren speak about how the familymembers help each other at home and how they care for each other, time they spend together playing games- GIL
				Creates drawing related to the topic.	Making greeting cards. Art Intgrated Learning Drawing match stick figures of their family and different types of family Art Intgrated Learning.


2	August 4 Periods	Our Body Theme : I and My Surroundings			Singing rhymeson parts of the body like Hands on your hip Where is thumbkinMusic Integrated Learning.
			Different parts of the body.	Observes the different parts of the body and names them	Children point to their external body parts and name them. Count the number—Maths integrated
			Functions of the body parts.  Sense Organs	Identifies the functions of different body parts.  Identifies and names the five sense organs	Ppts on functions of body parts, speaking about the uses of each body part on showing a picture card.  The child is asked to pointto each sense organ in his/her body and tell
			Personal Hygiene.  https://youtu.be/szEzGwsdwmg	Explains the need to keep oneself clean	how it helps them.  Singing rhymes related to personal hygiene. (Brush, brush, brush our
					teeth)  Music Intgrated Learning  Speak to the elders at home and find out what things they used for
				Creates drawing related to the topic.	brushing the teeth , washing hair etc ( AAC )  Draws the The sense organs, draws the face ArtIntgrated
					Learning  Collectsdifferent items they use to keep themselves clean and speaks

		on it -Toy Integrated Learning
		•

SNO.	Month/No.of periods	Name of the lesson	Key Concepts	Learning Outcomes	Suggested Activities
3	August 4 Periods	Our Food Theme: Our Basic			Singing the rhymes related to food like rail meinchananana hoi re on hand wash with actions – Music
		needs	*Importance of one of the basic needs food .		Integrated Learning.
				Explains the need of food for life.	Interactive session wherein questions like what would happen if they do not eat for a long time etc are
			*Sources of food.	Libertine Pitter and a constant	put forth
				Identifies different sources from where we get food.	Source of food – different food items like, vegetables, curry, rice roti are
				Classifies the food items	brought to the class, and they show them to their friends. They name
			*Types of food	into plant and animal source.	them and tell its source. (plant or animal) Speak to the elders at home and find out food items which can be eaten raw and food that can be cooked, find out the vessels, and method of cooking in their time (AAC)
			Healthy food habits.	Differentiates between healthy food and junk food.	PPT /video on healthy and junk food
			*Wastage of food	. Develops healthy eating	PPT /video on healthy eating habit
				habits and explains why we must not waste food	Make clay models of fruits and vegetables.  Draws fruits and vegetables
				Creates drawing /models of food items	Art Integrated Learning

SNO.	Month/No.of periods	Name of the lesson	Key Concepts	Learning Outcomes	Suggested Activities
4	September 4 periods	Water  Theme : Our Basic Needs	Importance of basic need water	Describes need of water for all living things.	Singing Rhymes related to water - Music Integrated Learning
			*Sources of water	Recognizes the different sources of water.	PowerPoint on sources of water Speak to the elders at home and find out from where and how they used to get water (AAC)
			Uses of water	Recalls the activities they do at home using water.	Children list out the various activities in which they use water from morning to night.  PowerPoint/video on uses of water.
			*Clean water	Identifies the different vessels they use to store waater at home	Children show the vessels they use to store water at home which holds more /less- Maths integrated Learning
			*Save water.	Explains the need to drink clean water. and the need to save water. (conservation)	PowerPoint on polluted water and clean water.  Speak to the elders at home and find out the methods they used to keep the water clean. (AAC)  Children are asked to speak how they can save /stop wastage of water at home
				Creates drawing models related to the topic.	Draw different sources of water. Making posters on saving water. Art Integrated Learning Making models of vessels used to store water. —Toy Integrated

Learning.

SNO.	Month/No.of periods	Name of the lesson	Key Concepts	Learning Outcomes	Suggested Activities
		Seasons &			Singing Rhymes like I hear
5	September	Clothes			Thunder,RainMusic
					Integrated Learning
	4 periods				
		Theme :	Different seasons		Powerpoint on seasons.
		Our Basic Needs		Recognizes the different seasons.	Objects like umbrella raincoat ,etc are shown and children identify
			Things we use in	Identifies the objects they use to protect	the season they use them.
			different seasons	them in different seasons.	Draws/paste pictures of items
				Creates drawing of things used in	used in different seasons.
				different seasons.	Draws and names the food items
					they get in different seasons.Art
			Food we eat in	Observes that few food items are got	Integrated Learning
			different seasons	only in a particular season	Powerpoint on different types of
				Observes that the clothes we wear	clothes.
			Clothes we wear in	depend on the season	Children speak with their elders at
			different seasons.	Identifies and names the different type of	home what kind of clothes they
			unierent seasons.	Identifies and names the different type of clothes we wear	used to wear, the material used( AAC)
			Different types of	Ciotiles we wear	Children bring different clothes to
			lothes./uniform		the class show and name them
			Materials used to		identify the material with which it
			make clothes	Explains the need to wear clean clothes	is madeSweater-wool
				suggests ways to keep them clean	Children speak to their elders and
					find out the uniform of different
				Creates drawing of different clothes	people
			Need to wear	J	(AAC)
			clean clothes.		Children speak on how they keep
					their clothes clean, things they
					use to clean clothes.

					Draw your favourite dress. Draw and name the clothes worn in winter, rainy seasons – Art Integrated Learning.
SNO.	Month/No.of periods	Name of the lesson	Key Concepts	Learning Outcomes	Suggested Activities
6	September	Shelter		Describes the need for a house	Classroom discussion (simple
	4 periods	Theme : Our Basic Needs	Need for shelter	Observes that houses are different.	questions related to the topic) Children are asked to observe the houses around them. later share
				Identifies the different types of houses and names them.	their observations in the class. Powerpoint on different types of houses is shown.
				Recognizes the materials used to build a house. Differentiates between pucca and kuchcha house	Materials like brick, cement, hay etc used to build a house are shown. Picture cards/powerpoint of pucca and kuchcha house is shown, the
			Types of houses	Identifies the various rooms in a house and the work they do there	differences between the two houses is elicited Speak to their elders and find out what type of houses they lived, the materials used in their time (AAC)
			Materials used for making a house	Explains the need to keep the house and surroundings clean.	Children are asked to make a video of the different rooms intheir house and tell what they do.  Speak to their elders and find out how many rooms they had in their house, did they have separate rooms for sleeping, bathing etc.
			Rooms in a house		AAC)  . Pictures of a clean and unclean house is shown and children are asked to speak on which house they would like to live and why.  Speak to their elders and find out

				Cleanliness of house	Creates drawing / I houses	models of different	what things they used to keep the house and surroundings clean. (AAC) Makes a model of hut /igloofrom waste materials, Paper folding activiy. Toy Integrated Learning Draws a house using shapes – Maths Integrated Learning.	
SNO.	Month/No .of periods	Name of the lesso n	Key Concepts	Learning Outcomes	Suggested Activities			
7.	October 6	Anima Is Them e: The Living World	Different kinds of animals.  Food they eat	Observes that animals are different	baa Black Sheep Puss Discussion on different Children observe pictu	sy cat with actions.M t animals they see arou are cards /video of differ	Mc Donald, Ding dong bell, Baa  Music Integrated Learning  ound them. erent kinds of animals name them wild, domestic, pet animalsetc	
			How animals help us? Care of animals	Classifies animals  Explains how animals are useful to them	answers from their day Classifying animals from Children list out how a like how they will take towards animals.  AAC- speaks with their in their day to day life  Drawing animals using Making clay models, p	speaks with their grandparents and finds out how animals were helpful ir day to day life  ng animals using shapes – Maths Integrated Learning. g clay models, paper folding activities on animals – <b>Toy Integrated</b>		
				Creates models of animals	https://www.youtube.co D&index=11https://you		x70&list=PLBD389FBDD2503A1	

8.	October 6	Plants Theme	Parts of a plant	Observes that plants are different.	A virtual tour of the school garden. Discussion on different plants they see in the garden.
		Theme: The Living World	Uses of plants /Importance of plants	Recognizes the different parts of a plant.	Teacher shows a real plant to identify and name the parts of a plant. The different parts
				Creates drawing related to the topic,	Draw and name the parts of a plant. (from prior knowledge)Art Integrated Learning. Collect, leaves,flowers, seeds and paste them in yourscrapbook name the different parts.
					Virtual exhibition of Plant products- Children speak with their parents, collect plant products available in their house and exhibit in the class. AAC& Toy Integrated
					Learning Learning
					Draw any five things you get from plants.  Art Integrated Learning
					https://www.youtube.com/watch?v=byN1qjfAyXI https://youtu.be/vu97CRuXI9c
				Identifies the uses of plants	

Creates drawing related to the topic,		
•	to the topic,	to the topic,

SNO.	Month /No : of	KEY CONCEPTS	Learning Outcomes	SUGGESTED ACTIVITIES
	periods			
9				
	November	Time to play	Different Games	Discussion on the different games they play with their friends and family.
	12	Health ,Hygiene&		
		Exercise	Types of Games	Picture card of different games are shown; children name the game.
			Classifies the game as Indoor /Outdoor	From a collection of picture cards on games children identify the game and classify it as Indoor /Outdoor games.
				Speak to their elders at home and find out the different games they used to play in olden times.
			Explains the need to keep oneself clean	Collect the play things and speak on it – Toy Integrated Learning.
				Singing rhymes related to the topic like. Brush brush, Wash your hands. bits of paper with actions. Music Integrated Learning
			Explains the need to keep the surroundings clean	Discussion on the need to keep oneself and the
				surroundings clean. Asking questions on how to keep the body clean. A picture card on clean and dirty surroundings is shown to the children and they are asked to speak on the difference between the two and suggest ways to keep their home and surroundings clean.
			Identifies the things used for Personal hygiene and	Children show the things they use for personal hygiene
			Cleanliness of surroundings'	and speak on them.
				<ul> <li>children speak to their elders and finds out the things used to keep their house clean.AAC</li> </ul>
			Describes the rules to be	A brain storming species on the present pendamic
			followed in the present	A brain storming session on the present pandemic

	situation	situation - the different rules we need to follow to be safe is elicited from the children Role play
		.Draw two things
	Creates drawing related to the	used to clean your body.
	topic.	used to clean your house. Art Integrated Learning
		https://www.voutubo.com/watab2v_gQ4dQfpiQmM
		https://www.youtube.com/watch?v=gO4dOfni0mM https://youtu.be/zuXCx0dPzkE
		https://youtu.bc/zuxoxour_zkc

SNO.	Month/No.of periods	Name of the lesson	Key Concepts	Learning Outcomes	Suggested Activities
10	December 12	Our Helpers.  Theme : People Around Us			Singing rhymes related to the topic like My father is a doctor doc doc Music Integrated Learning
			People who help us in our daily life.	Identifies the different people who help us in our daily life.	Interactive Session –on the various people who help us at home, school other places.
			Respecting them	Identifies the tools used by the different helpers, Recognizes their work and appreciates them. Creates drawing/ models related to the topic	Video is shown related to the topic and answers elicited to questions based on it. (Name the person what work they do for us.) Virtual Role Play What would you like to become when you grow up- paste a picture and write few lines? Real objects / picture cards used by helpers will be shown.  Make Thank You cards for the people who help you like Auto driver, policeman, , maid, milkman, Art Integrated Learning
				rolated to the topic	Making a model of stethoscope, and other tools used by the helpers, show and speak- <b>Toy Integration</b>
					https://www.youtube.com/watch?v=fA7nr-mqBbQ

SNO.	Month/No.of periods	Name of the lesson	Key Concepts	Learning Outcomes	Suggested Activities
11	January 6	Places of Worship Theme: Places Around Us	Different Places of Worship	Observes that people of different faith have different places of worship and holy book.	Discussion on the different faith and places of worship.  Virtual prayer by children of different faiths. And holy books.  Making models of different Places of worship and speaking on it virtually – Toy Integrated Learning
12.	January 6	Festivals	Different festivals		Singing rhymes related to Festivals like Diwali Re  Music Integrated Learning  Interactive session on different festivals they
			Types of Festivals	Recognizes the different festivals  Identifies the different festivals.	celebrate,  Video/ PPT/picture card on festivals is shown  Children classify the festivals as religious and National. (picture cards used)
				Classifies into Religious and National Festivals.	<ul> <li>speak with your elders at home and collect information on the reason behind the celebration of yourfavourite festival. AAC</li> <li><a href="https://www.youtube.com/watch?v=tNbTRfw6Qqk">https://www.youtube.com/watch?v=tNbTRfw6Qqk</a></li> <li><a href="https://youtu.be/_A0HU07GYHo">https://youtu.be/_A0HU07GYHo</a></li> </ul>

SNO.	Month/No.of periods	Name of the lesson	Key Concepts	Learning Outcomes	Suggested Activities
13	February 6	Means of Transport			Singing rhymes related to vehicles like the wheels of the buswith actions. Music Integrated Learning
		Theme:			2
		Travel	Why we need to	Explains the need to	Children are asked to list out different vehicles
			travel?	travel	they have seen
					how they would come to school, how their parents
				Classifies the	go to workanswering questions like why they need vehicles
			Different Means of	different means of	from their day to day experience with the help of
			transport	transport	their parents. AAC
			in an open t	"anoport	Children are asked to observe video on different
					vehicles, name the vehicle
				Classifies the	classify as Land, Water or Air transport and paste
				different means of	pictures in their EVS scrap book.
				transport on the	Virtual exhibition on toy vehicles
				number of wheels.	Children show and speak on – type of transport,
					number of wheels, its purpose. Toy Integrated
					Learning.
					Children are asked to list out the animals which
				Identifies the	are used to carry people and loads and paste
			Animala usad sa		pictures
			Animals used as	animals that are	In their scrap book.  AAC- speak to their elders and collect information
			Means of Transport	used for carrying people and goods	on the different modes of transport in olden days.
				people and goods	Draw a two wheeler, four wheelers, many wheeler,
			i ·		no wheeler
				Creates drawing	Making a model of train, from matchboxes,bus,
				related to the topic.	car from unused cardboard boxes, - Toy
				· ·	Integrated Learning
					https://www.youtube.com/watch?v=RBwfRDo1h5Y
					https://youtu.be/q4mNxzoT0II

SNO.	Month/No.of periods	Name of the lesson	Key Concepts	Learning Outcomes	Suggested Activities
14	February 6	Road Safety Theme: Things we make and do	Why we need to follow Road safety rules.  Road Safety Rules Basic Road Safety Symbols	Recognizes the importance of Road Safety.  explains few simple road safety rules.  Identifies few simple road safety symbols  Creates drawing related to the topic	Singing rhymes related to Road Safety like stop says the red light with actions. Music Integrated Learning  An interactive Session Why we need to obey road safety rules is discussed and answers elicited from their day to day life experiences.  Video on road safety rules is shown  Video/Ppt / picture cards on on basic road safety symbols is shown children name the symbol and identify its purpose.  Draw zebracrossing. Art Integrated Learning Makes a model of Traffic Light and speaks on it. — Toy Integrated Learning https://www.youtube.com/watch?v=DBu3JlauqTA

## KENDRIYA VIDYALAYA SANGATHAN

## SPLIT OF SYLLABUS

CLASS:II SESSION:2021-22 SUBJECT:EVS

Sr. No	MONTH/ NO.OF PERIODS	NAME OF THE LESSON	KEY CONCEPTS	LEARNING OUTCOMES	SUGGESTED ACTIVITIES
	APRIL/ MAY	Theme - Family and Friends:	What is a family?	Recognizes and relates to his/her family members.	Rhymes related to family (Finger family) Children can bring photograph or draw a picture of their family and speak about their family members.
1.	(06)	My family			
			Diversity in family types: Smallfamily, Large family; Joint/Nuclearfamily/Extended family.	Classifies the families into different types depending on the number of members.	Discussion on different types of family- nuclear family, joint family, extended familywith the helpof PPT or video Children can speak about the number of members in their family and what type of family he/she belongs to. (Integrated with English & Maths)
			Need/importance of family members.Living together in a family	Arrangesthe members of a family in order of hierarchy. (Pictorialrepresentation)	Draw their familytree (Three generations) Paste photos of familymembers in the tree and name them.(Art integrated learning)
			Relationshipbetween familymembers. Names ofrelations	Enquiresabout the members of extended family and how they are related.	Find out about family relations from adults. (AAC activity)  Name their extended family members and write the relation/ what they call them.
			Work done by family members.	Describes role of family members.	Observe the activities done by their family members and listout the work done by the members in their family.
			momous.	Records the routine activities in	Enlist the works they do in a day starting from the time they

			daily life.	wake up till the time they go to bed. (Integrated with Maths-Time)
		Daily routine of the child	Sequences activities in daily life.  Designs /creates medium to express love towards their family members.	Playing indoor games with family membersduring this pandemic.(Integrated with Games – AAC activity)
	Theme - Family and	Love, care and belongingness in a family.		Record a voice message or write a message for their family members.  Design a greeting card for family members on special occasions likeBirth days, Wedding Anniversaries,  Mother's Day, Father's Day etc.(Art integrated learning)  Rhyme time-Two little hands
2.	Friends: OUR BODY		Examines how the five Sense organs	Identification of body parts by showing a video. Discuss their functions.
		Parts of our bodyand their Functions.	Examines now the rive Sense organs are useful to provide information.  Explains and follows the correct body postures in his/her daily life.	Speak about sense organs and their importance. Blindfold activity games on sense organs with the help of their parents. (AAC activity) Draw/paste pictures of Senseorgans and write theiruses.(Art integrated learning)
		Five senseorgans and their functions.	Suggests ways to keep our bodyfit and healthy.	Demonstrate the correct posture - how we should sit, stand and walk. Children can be encouraged to show the correct postures as the teacher calls out.
		Body postures		Discuss and show a few activitieswe should do to keep our bodyhealthy and fit.
		Fit and Healthybody		Children can do some physical activities(Fit India), take photos/ videosand share in the class.(Integrated with games)

		Cleanliness of bodyparts Personalhygiene	Creates slogans to express his/her	Rhymes like—Brush, brush, brush your Ways to keep ourbody healthy. Draw/Pastepictures of comb, brush, soap etc Slogans on healthybody.
3.	JUNE/ JULY (06)	Importance offood	Identifies the food items and describes their need.	Picture cards/food items can be shown for identification.  Paste/draw pictures of different food itemsand name them.  Discussion on need of food items.  Video on different types of food items can be shown. Introduce the terms energy giving, body building and protective food.  Children can collect food items under each category and present to the class during meet.  Draw/paste food items under each type of food items.  Each child can make their own food chart for one week and discuss about the importance of eating proper food.(Integrated with Maths-Time)  List out food items they eat regularly.  Classify these items into plant and animal products  Make clay models of fruits and vegetables.(Art integrated
		Food from plants and animals.	Identifies and classifies food items into those obtained from plants and from animals.  Differentiates between vegetables	learning) Riddles/Role play on fruits and vegetables.(Integrated with English)  Paste/ draw pictures offooditems that can be eaten raw/ cooked / both raw and cooked.  Make lemon juice, Fruit/vegsalad.(AAC activity)

			Cooked fooditems/ Raw food items		Rhymes on healthy food habits Discuss about good food habits. Write five good food/eating habits.
4.	(07)	Theme: Water WATER	Good eatinghabits  Uses of water	Suggests healthy/ hygienic food habits.  Explains and gives examples of activities that require water.  (Uses of water)	Brainstorming session-Activities they carry out in a day. Classify the activities into those that require water and those that don't require water. Ask your parent and name two dishes that are prepared using water and two that don't require water. (AAC activity) Children can list out activities they do using water from Morning to evening. (Integrated with Maths-Time)
					WatchVideo on sources of water.  Based on the video draw sources of water natural as well as manmade and classify them. (Art integrated learning)
			Sources of water- Natural & Man made	Differentiates between natural and manmade sources of water.	Cubes of ice, water and Vaporizer (water vapour) can be shown to understand the three forms of water. Introduce the terms solid, liquid and gas. Followed by video on forms of water.
				Identifies and defines the three forms of water	
			Forms of water		
					Children can carry out simple experiments to understand the properties of water.  Each child can have

	Physical properties of water	Examines/ compares and gives the physical properties of water.	A glass of water and a glass of fruit juice – to observe colour, taste & smell     A glass of water and a transparent bottlefull of water—to observe shape.
		Explores/ identifies/ draws pictures of containers used to store water.	Find out the containers used to store water in their house and.  Draw/Paste pictures ofWater storagecontainers used in their house.(Art integrated learning)
	Storage of water	Suggests ways in which we can keep drinking water clean.	Demonstrate ways in which water is getting dirty. Tub of water— Give bath to a toy, wash a piece of cloth, drop dust particles in water.
	Clean and dirty water		Picture cards can be shown to understand the ways in which we waste water at home and around. Teacher can show picture cards of Save and Wastewater. Children will divide /sort the cards under the headings of Save water and Wastewater(Teacher can put them under the right heading on the blackboard)
	Methods of savingwater/Judicious use of water		
	Fun time	Estimate the amount of water	List out the ways in which you can "save water".
		consumed.	Collect data of their family members regarding glasses of water they drink in a day.(AAC activity) Blowing colourful water bubbles.
			Switch off and on the fan to feel air or use their notebook as

				Fun with colours	fan to feel air.Wind, breeze and storm – video watch
5.	(05)	AIR	Concept of air wind, breeze, storm	Defines wind, breeze and storm.	Watch Video on uses of air.Balloon, ball, tyres etc. List different uses and importance of air. Breathingexercises
					Children can do simple experiments with the help of their parents (AAC activity)
				Describes the uses of air.  Examines/Explains the properties of air.	Air occupies space - Flat and Inflated balloon.Air has weight – Above two balloons on a balance (Integrated with Maths–Measurement). Air is necessary for burning- Two burning candles. One candle can be covered with a glass tumbler.
			Properties of air		Compare two pictures of clean air and polluted air. Discuss and list ways to keep air clean.
	AUGUST		Fresh/Dirty or polluted air	Suggests ways tokeepair clean.	Brainstorming to elicit the idea of students withregard to clothes.  Watch video – Why we wear clothes?
6.	(06)	CLOTHES	Need of clothes		Collection of clothing items can be put up. Children/teacher can pick up an item, children will name it and tell when we wear it .(season)  Record their observations-(Art integrated learning)
			Types of clothing (summer, winter, rainy)	Differentiates the clothing items based on seasons.	Picture Name Purpose(season)
					Discussion on materials used to make different type of clothes

			Material used to make clothes- Natural and synthetic fibers.	Identifies the materials used for making clothes they wear regularly.	and the source of these materials.  Plants Cotton, Jute  Animals Silk from Silkworm  Wool from Sheep  Synthetic fibers – polyester, Nylon  Collect clothing items made of different materials.  Paste pictures Indian traditional clothes worn in different states.  Children can dress up in their traditional attire on a specified day.
			Indian traditional clothes	Knows about the dresses worn by people in different states of India.	Initiate discussion -what children wear to school?  Talk to their parents and collect pictures of different uniforms used in different professions.(AAC activity)
			Uniform - Concept and examples	Identifies the uniform worn by different professions.	Discussion -Washing and drying clothes in sunlight. Ironing of clothes (uniform). Storing/preserving clothes to use when required. (AAC activity)  Show picture of a tent and a Bungalow/Apartmentto know the difference between a house and a home.
			Wear clean clothes	Suggests ways to keep their clothes clean.	
7	(07)	Theme- Shelter SHELTER			Tent is a house. I don't live in it.Apartment – My home. I live with my parents.
			Concept of House and Home	Differenciates between a house and a home	Watch a video to know the need of a house- protection from heat, cold, wind, animals, thieves etc.
					Brainstorming for ideas to develop concept map.Draw a concept map.(Art integrated learning).Watch video on - Types of houses.Paste/ draw pictures of different types of houses.
				Explains the need of a house for all living things.	Collage of animals and their habitats can be shown. Children recognize the animals and their habitats.List the animals and their houses.

Need ofhous Human bein	ses(Animals,	Recognizes the different types of	Discussion – Materials used in construction of different types of houses. Collect a few of them  List the materials required for making different types of houses.
Types of ho andkuchcha	·		Initiate discussion with their parent's profession and lead to construction with the help of a picture.  Children can be asked to collect materials used to clean the house and exhibit.  Discuss on the need to keep the house clean especially during Covid situation.
Animal habi	itats		
Material use	ed forhouses	Identifies the various professions involved in construction of a house.	
People who	help in	Relates cleanliness to good health.	Children can draw their own house and it parts using Geometrical shapes.(Integrated with Maths) They should speak about how the drawing helps show their thoughts, feelings, and ideas about their home. Write a few sentences about their home.(Integrated with English)
ways/ mate:		Illustrates their house using geometrical shapes.	Children can use their imagination and creativity to design a dream house.(Art integrated learning)
	use neat and clean.		Children can be asked to name a few plants they have seen. Weed can be shown to identify the parts of a plant.Draw and label the parts of a plant. (Art integrated learning)
		Creates a house of his/her choice	Watch video on functions of parts of a plant.Tabulate the

					data:		
	September	Theme: Family and	Parts of a house		Part of plant (drawing)	Name	Function
8.	(06)	Friends Sub theme- Plants PLANTS	My dream house.	Records observations about parts of a plant and their functions in a	Thick stem/thin stem	trees, shrub, herbs, es or pictures.Write t	stemTeacher can climbers, creepers by he characteristics of
			Observation Parts of aplant				
			Functions of parts ofplants		Draw a root, stem, le information from you seeds- Mustard oil, sactivity)Speak to yo the uses of different	r parents about edib Sunflower oil, Ground ur parents and gathe	e oils obtained from Inut oil etc(AAC ir information about
			Types ofplants (trees, shrub, herbs, climbers, creepers)		activity) Growing a plant ina s Slogans based on 'Sa Tracing leaf pattern Herbarium.	-	
			Importance and uses of plants		names of animals will List out a few anima	lyme can be sung. Ch ith the help of clues. Ils which they are far id smallest animals fi	niliar with.

				Develops the habit of caring and protecting plants.	Pictures/video clips of animals can be shown and classify them into various categories-Domestic, pet and wild.
				Identifies diversity in leaf shapes.	Children can list out food items they eat and classify intoplant products and animal products. (spiral teaching)Similarly animals also differ in their food habits i.e.Plant eating, Flesh eating and eating both. Discuss about it.
		Theme: Family and Friends	Care ofplants	lists the names of animals based on their life experiences.	cating and cating both. Discuss about it.
9.	(06)	Sub theme- Animals ANIMALS	Fun time		
			Rhyme time- Identification of animals.	Identifies and classifies the animals into pet, domestic and wild animals	watch video/ppt on animals and their young ones. Riddlesclues describing the baby can be given and children match with its parent. Eg"My little baby hatches from an egg, it walks on two feet, and it has feathers." Chick Hen
			Petanimals, Domesticanimals, wildanimals	Differentiates between herbivores, carnivores and omnivores with the help of examples.	Id MacDonaldsong can be played. Children will list out the farm animals in the song and the sound they make.  Listen to audio on sounds of animals and identify the animal by its sound. Make sound of different animals.  List the animals and theircalls.
			Food habits- plant eating and flesh eating or eating both.	Identifies animals and their young ones by their images and names.	Match animals and animal products.(food). Riddles related to uses of animals with the help of clues. Eg. I help the farmer; I draw carts too. Who am I?
			Animals and their young ones	Identifies the animal with its sound	Children who have pets at home can share their experiences with their pets and how they take care of them.  Picture reading – Picture cards of people taking care of animals can be shown and children can tell their observations.(Integrated with English)  Make finger puppets/masks ofanimals.(Puppet integrated learning)

			Animals and theirsounds	Describes the uses of animals.	
			Use ofanimals	Develops love and care for animals.	Singing rhymes related to the topic like
		Theme:	Care of animals		This is the way we brush our teeth, wash hands etc. Incorporate the actions associated with each hygienic practice. Discuss hygiene with students and make a list of the things they do every day to keep the body clean and healthy.
10.	OCTOBER	Work and play HEALTH, HYGIENE			Draw the pictures of different things we use to keep our body clean. (Art integrated learning)
		AND EXERCISE			Explains the importance of each hygiene practice to our health. Ex: The role of hand washing in the prevention of the spread of germs.
					Rhyme Bits of paper, bits of paper. A picture card showing clean and dirty surroundings is shown to the children and they are asked to speak on the difference between the two and suggest ways to keep their home and surroundings clean.
				Identifies the personal hygiene practices and their contribution to a healthy body	

	Personal Hygiene and its	Describes the rules to be followed in	
	importance	the present situation	
		Explains the need to keep the	
		surroundings clean	
		Identifies ways to be physically	
		active everyday	
	Cleanliness of surroundings		Talk about importance of exercise/physical activity in building
			strong muscles and bones and giving you energy.  A Brain storming session on different activities/exercises that
			keep us physically active every day.
	Importance of exercise/		Slogan writing.
	physical activities	and games in our life.	On a land and different manners there also at home
			Speak about different games they play at home, school, playground etc and how they help us to be
			healthy.
			Children are encouraged to watch videos on Yoga suggested
			under International Day of Yoga, practice them regularly and post self - recorded videos of the same.
			Children are asked to watch videos on activities suggested
	Importance of games		under "Fit India" practice themregularlyand post self- recorded
	Importance of games		videos of the same.
			Discuss about different games and materials required to play
			the game with the help of a PPT or Video.
			Find out from your grandparents about different games they
			played when they are of your age. (AAC activity) Observe video on Indoor and Outdoor Games and respond to
			questions related to it.
		Identifies different games and the	Collect the pictures of famous sports personalities of India.
		material required to play	
			A brief discussion to introduce the topic
		Classifies into indoor and outdoor games	
		<b>3</b>	
	Types of games		

11.	NOVEMBER (06)	PLACES AROUND US PLACES OF WORSHIP	Different Places of Worship  Holy books of different religions	Identifies and name holy books and symbols of different religions.  Learns to respect other religions	Children observe a video on places of worship and encouraged to share their experiences and knowledge. Name the places of worship of different religions. Find out and write the names of holy books of different religions. Visuals of symbols of different religions. Draw the symbols of different religions. (Art integrated learning) Learn and sing different prayers in the class.(Art integrated learning) Collect a message from each religion and read in the class. (AAC) Do s and don't at the places of worship.  Observe the Video and name different festivals of India. Find the names of the festivals in the grid. Draw any festival and colour it. (Art integrated learning) Discuss about religious, national and harvest festivals and their importance with the help of PPT. Classify the festivals as Religious, National and Harvest Festivals. Discuss why, when and how these festivals are celebrated.
				Identifies different festivals.	
			Importance of worship	Classifies into Religious National and Harvest Festivals.	
				Describes why these festivals are	

		OUR		celebrated	
12.	(06)	OUR FESTIVALS			
		FESTIVALS			
					Collect information on the specific details of any one
					festival.(AAC activity) Draw our national flag and colour. (Art integrated learning)
				Identifies different types of helpers.	Make a rangoli.
				71	Ŭ
			Types of Festivals		
					Teacher can create/narrate a story/situations to get the community helper they would look out for. For example.A leg of
					your study table is broken. Who will you call for help? Cut
					outs of helperscan be used for identification.
			Importance of Festivals		Songs on different community helpers. (Art integrated
			importance of restivate		learning)
					Children can speak about themselves: I am a student.  (Integrated with English).I want to be a
		Theme:			(integrated man English) in walk to be a
		Things we			
	DECEMBER	make and do	Community helpers/		Find out from their Grandparents or elders in the family about
13.		OUR	Occupation—meaning		the various occupations they are involved in. (AAC activity)
	(08)	HELPERS			
				Eveloino le cue tle con inha le cuntit tle c	
				Explains how these jobs benefit the community.	
				•	Dumb charade game to guess the work done by the
					community helper. Riddles - for
					example:
				Relates the occupation with its	
				workplace.	
				Identifiesthe tools used by the community helpers.	
				community neipers.	

Summary of what the child has learnt.	Appliesknowledge and solves the problem  Relates hats with the community helper.  Identifies the three modes of transport (land, water and air)	Watch Video clip of a person suffering from Covid-19. Children will list the community helpers we can reach out Doctor, Nurse etc.
Tools used by people in different occupations.	Summarizes the different types of helpers and explains how these jobs benefit the community.	List out10 of them and write the help/ service they provide.  or  Make a word web of it.  First level – Our helpers. The next level in blue will include the type of helper.  Third level will describe the service they provide. Fourth level can be of tools used be of tools used by them.
Different occupations and their workplaces.		students will find out who fits in the particularworkplace.(Art integrated learning)  Guessing game: Models/pictures of tools used by community helpers can be shown and students will guess the helper. Draw tools used by different community helpers. (Art integrated learning)
Work/service rendered by different community helpers.		I take care of people's health by giving them medicines. I work in a hospital. Who am I?  Pictures of workplaces and occupations can be shown, and

	JANUARY	Theme: Travel MEANS OF TRANSPORT			Make Hats used by the community helpers with a newspaper.(Art integrated learning)  Sing rhyme "Wheels of a bus". We can also add "Planes in the sky" or "Ships on the sea" to understand that people can get from one place to another through land, air or above water.(Art integrated learning)
14.	(07)		Our helpers during the present pandemic situation.  Fun time  Means/ Modes of Transport – Land, water and air	Explains the use of means of transport and communication.	Children can exhibit the toy vehicles they have. Others can speak on what is needed for that means of transport. Each child takes turn to show his/her toy. (Toy integrated learning)  List the vehicles under three categories – Land transport, Air transport and Water transport.  Watch a video on Means/ Modes of transport. Discuss about thevehicles that run onroad, fly in the sky.  Paste/draw the pictures ofmeans of transport- Land, air and watertransport. (Art integrated learning)  A toy vehicle with all the wheels removed can be used to introduce and understand the importance of Wheel.  Count the number of wheels in the toy they have/picture of vehicles. (Toy integrated learning).  Classify the vehicles as 2 wheelers, 3 wheelers, 4 wheelers,
			Uses of means of transport  Number of wheels in a	require fuel and those that don't require fuel.  Distinguishes between the vehicles we use and the vehicles used for emergency services.	(Inegrated with Maths) Identifies and names the slowest and the fastest means of transport.  Children can be encouraged to speak about their bicycle and how it moves. Similar vehicles like Bullock cart, Tonga etc(pictures) can be shown to identify vehicles that run without

Γ				vehicle.		fuel. Find out from their parents about the
						Fuel used in the vehicle they own
					Relates means of transport to Yoga.	other fuels that can be used in vehicles.
						Vehicles used in olden days.(AAC activity)
						Narrate a situation /picture of an accident and discuss about
						the people we should call. Telephone numbers of Emergency
				Fuels used in vehicles		service can be given.
						Draw the symbols found on vehicles used for emergency
						services.(Art integrated learning)
						Discuss about the means used for various purposes.
						Try out the Yoga exercises with the help of your parents, to
						display means of transport. (AAC activity)Integrated with
						Games.
					Describes the problems traffic may cause on roads	Transport- Yoga exercises
						Learn poem onsafety rules
				Emergency services-		Think, stop, look, and listen while crossing the road. This can
				Ambulance, Police, Fire		be introduced with proper gestures.
				brigade.		Guess the vehicle—Listen to the vehicle sounds and identify
						the vehicle. (Careful listening before crossing the road)
						the venicle. (Careful listening before crossing the road)
					Explains the importance of following	Discuss about the dangers that traffic presents and that they
		-	Theme:Travel		safety rules when on road	should always be careful near the road and hold hands of an
			ROAD	.,		adult.
			SAFETY			
					Identifies traffic lights(what each	
					colour stands for) and safety rule	
					while crossing a road.	
15.		(04)				Pictures/Images of walking on the footpath, crossing the road
	5				Interprets the road signs and follows the rules.	may be used to show the importance of footpath and crossing
	٥.					road with the help of elders.
				Yoga		Draw and paint posters of people on footpath, holding hands of
						elders, vehicles etc. (Art integrated learning)
						Teacher can show model/ picture of traffic lights, Zebra
						crossing and discuss about it.
						Draw the picture oftraffic light and color it.(Art integrated
L						learning)

		Road safety- problems that ma Road safety- problems that may arise.		Interaction about the signs they have seen on the road.  Models of some common road signs like STOP,NO PA  SCHOOL ZONE etc.
				List out some Road rules to be followed.  Find out from your parent's rules to be followed at home.  (AAC activity).
			Explains the word communication as a means to express ideas or thoughts.	
			Identifies the different means of	Brainstorming and general discussion— to introduce communication.  Create situations like- You are absent to class. How will you get the notes?
	Theme: Travel		Distinguishes between Individual and Mass communication	Children will come out with multiple ideas leading to communication.  Models/toys/pictures of different means of
16.	MEANS OF COMMUNIC ATION	Traffic lights and road safety		Wodels/toys/pictures of different means of
			Describes the journey of a letter.	
			Designs a card of his/her choice. Enquires and finds out the means of communication used in olden days.	
				communication can be shown to identify and name them. List them.(Toy integrated learning)
				Classify the means they have listed into Types of communication— Individual communication and Mass communication Watch video on types of communication.

Communication	- meaning		Draw pictures of different means of communication (Art integrated learning).
Different means communication	Dist and	stinguishes between the ancient d modern means of	Watch video on the journey of a letter. Discuss about the slowest and fastest means of communication.  Make an envelope and Greeting card. (Art integrated learning)
Types of commu One to one(indi	nication— Med vidual)	rpresses views about the uses of edia during the present pandemic.	Find out from the elders in the family about the ways in which messages were sent in olden days. (AAC activity)
One to many (N	Der	one etiquettes (manners).	Discussion on the modern means of communication and social media in comparison to the olden days.  Draw the symbols of WhatsApp, You Tube etc.
Journey of a lett			Brainstorming session on the use of means of Mass communication(media) during this present pandemic.
Creativity	mer		Make a toy telephone with Disposable cups and string. Have dialogue(English) with their family members. Record it as audio or video and present in the class.
Means of commu olden days.	Means of communication in olden days.		Discuss about the language used in the audio/video.  (Integrated with English)
Modern means of communication	of		
Uses of media d pandemic	uring this		Record a voice message or write a message to a friend orfamily member. Design a greeting card for a friend or family members on special occasions like Birth days and send through WhatsApp or mail it.

Dialogue using toy telephone		
Messaging to friends or family members during this pandemic.		